





SYMBOLS AND FINISHES LEGEND

SYMBOLS



= SHELF SAFELY LOCKED DURING TRANSPORTATION AND AT HOME.



= ANTI-TURNOVER LOCKING SYSTEM



= NORMS / PATENTS



= PHILLIPS / POZIDRIV



= NEWTON



= PART.NO



= HEXAGONAL SOCKET



= FRICTION



= PCS. PER PACKAGE



= BLADE SLOT



= AUTOMATIC



= COMBI SLOT



= DROP DOWN



= CAPACITY LOADING



= COUNTERSUNK HEAD



= STANDARD HINGE



= WOOD / GLASS THICKNESS



= PAN HEAD





= HOLE DIAMETER



= FLANGE HEAD



= KIMANA HINGE



= DIAMETER



= FLAT HEAD



= FLAP HINGE



= LENGTH



= TRILOBULAR SCREW



= WITH SPRING



= HEIGHT



= SELF-TAPPING SCREW



= WITHOUT SPRING



= RIGHT VERSION



= EURO THREAD



= REVERSED SPRING



= LEFT VERSION



= METRIC THREAD



= PRE-INSERTED SCREW



= FOR ROUND TUBE



= PCS. PER PAD

= SETTING CODE



= PRE-INSERTED SCREW AND SPREADING BUSH



= FOR OVAL TUBE



= CUT ON REQUEST



= WITH BUFFER



= WITH FLANGE



= SELF ADHESIVE



= WITH MAGNET

NOTE: Printing errors and omissions may exist despite our best efforts to ensure accurancy. We reserve the right to alter specifications without notice.

MATERIALS



ST = Steel

HSS = High Speed Steel

BR = Brass

ABS = Acrylonitrile
Butadiene Styrene

ZAnk = Nickel-plated Zinc Alloy

STzk = Zinc-plated Steel

 $\left(AL \right) = Aluminium$

(WD) = Wood

EVA = Ethylene Vinyl Acetate



= ENGINEERING PLASTIC

+ EP = other engineering plastic available on request

SR = SOFT RUBBER

+ SR = other soft rubber available on request

EPn = Natural Engineering Plastic

(EPc) = Clear Engineering Plastic

SRn = Natural Soft Rubber

(EPw) = White Engineering Plastic

(EPg) = Grey Engineering Plastic

SRw = White Soft Rubber

(EPwg) = Water Green Engineering Plastic

SRb = Black Soft Rubber



FINISHES



= OTHER FINISHES AVAILABLE ON REQUEST

PART. NO	FINISHES	PART. NO	FINISHES	PART. NO	FINISHES
AA	Natural	JB	Bright Aluminium	QB	Walnut
AB	White	JC	Aluminium - Chrome	RO	Red
AC	Opal White	JD	Matt Aluminium	UZ	T -Met
AE	White 9010	JE	Satin-finished Aluminium	WA	Bronzed
AK	Champagne	JF	Aluminium - Brass	WI	Burnished
AL	lvory	JG	Aluminium 5	XD	Satin-finished Steel
EA	Black	JL	Aluminium PE 11	YA	Nickel-plated
EB	Glossy Black	JM	Aluminium RAL 9006	YB	Bright Nickel-plated
EC	Matt Black	KA	Chrome	YC	Matt Nickel-plated
EE	Anthracite	КВ	Bright Chrome	YD	Satin-finished Nickel-plated
FU	Gunmetal	KC	Matt Chrome	ZA	Zinc alloy
GR	Raw	MA	Brown	ZN	Zinc-plated
НА	Brass-Plated	MB	Light Brown 1	ZQ	Bright Gold
HH	Tropicalized	NN	Metallic Beige	ZY	Titanum
HL	Raw Brass	NO	Beige	ZZ	Clear
IA	Grey	OA	Oak	00	Insignificant finish
IB	Metallic Grey	OZ	Ash		
IF	Middle Grey	PA	Light Ash		
IJ	Light Grey	PZ	Beech		
IL	Grey 20	QA	Maple		

CONTENTS

OUT TOUR DOOR						
SHELF SUPPORTS						1
SECURY PALETTA		FLIPPER-BI1		PK2		
VINISECURY		UNICO1		PK2 SIDE BRACKET ROUND LEDGE		
		SPRING		BLITZ		
		KERALA		BLITZ SIDE BRACKET ROUND LEDGE		
SHELF RETAINER		TRIS 1		SECRET MAXI		
		TRIS SIDE BRACKET ROUND LEDGE		SEUNET IVIAAT	1.//	
	1.0	THIS SIDE DIFFORET HOURD ELDGE	1.01			
GLASS SHELF SUPPORTS						2
DREAM	2.1	ATAK	.2.5	PEKI	2.15	
(LINE	2.2	GEKO	2.6			
		KRISTAL		PULL	2.20	
)R	2.4	COBRA2	2.11			
WOOD AND GLASS SHELVING SYSTEMS						
						3
(AIMAN		COBRONE3		TRIADE MAXI		
(AIMAN MAXI		TRIADE MINI		TRIADE MAXI AND BRACKET		
(ALABRONE						ŀ
		TRIADE		TRIADE XXL AND BRACKET		I
	3.5	TRIADE AND BRACKET	5.10	APPLICATION FUR ALL I DIADE VERSIONS	3.20	
CONNECTINGS						
NSERT NUTS	4.1	SLEEVE NUTS AND CONNECTING SCREWS	4.6	CAME AND DOWELS	4.20	4
		PULL-IN CORNER BRACKET				
		IN FRAME DOOR (DOOR STOP AND CORNER BRACKET)				ŀ
		PAD4				
		CROSS DOWELS				I
WORKTOP CONNECTORS						
QUICK	5.1	BOX FOR QUICK Ø30	5.5			อ
CORFINA						
SCREWS						6
COUNTERSUNK HEAD WOOD SCREWS	6.1	FLANGE HEAD METRIC SCREWS	6.3	ALLEN WRENCHES	6.6	U
PAN HEAD WOOD SCREWS	6.1	COUNTERSUNK HEAD METRIC SCREWS	6.3			
EURO SCREWS	6.2	ONE PIECE CONNECTOR SCREWS	6.4			ŀ
DOOR BUFFERS AND COVER CAPS						
	- 4				- 0	7
BI-MATERIAL		DOOR BUFFERS				
		COVER CAPS ECCENTRIC HOUSING COVER CAPS		ADHESIVE HOLE COVERS	7.10	ŀ
						ļ
ADEMNA OVOTEMO FOD LIFT UD AND I	BAD	DOWN DOODO				
OPENING SYSTEMS FOR LIFT UP AND I	DROP	DOWN DOORS				8
(RABY LIFT UP WITH STANDARD HINGES	8.1	COMPACT DROP DOWN W/STANDARD HINGES8		K12 SYSTEM BRACKETS		8
(RABY LIFT UP WITH STANDARD HINGES (RABY LIFT UP W/STANDARD HINGES AND K PUSH TECH	8.1 8.9	COMPACT DROP DOWN W/STANDARD HINGES8 COMPACT DROP DOWN W/KIMANA HINGES AND MAGNET KLOCK8	8.54	K12 SYSTEM DROP DOWN W/KIMANA HINGES AND MAGNET K LOCK	8.91	8
(RABY LIFT UP WITH STANDARD HINGES (RABY LIFT UP W/STANDARD HINGES AND K PUSH TECH (RABY DROP DOWN WITH STANDARD HINGES	8.1 8.9 8.12	COMPACT DROP DOWN W/STANDARD HINGES	8.54 8.58	K12 SYSTEM DROP DOWN W/KIMANA HINGES AND MAGNET K LOCK K12 SYSTEM DROP DOWN W/FLAP HINGES AND MAGNET K LOCK	8.91 8.95	8
KRABY LIFT UP WITH STANDARD HINGES KRABY LIFT UP W/STANDARD HINGES AND K PUSH TECH KRABY DROP DOWN WITH STANDARD HINGES KRABY DROP DOWN W/KIMANA HINGES AND MAGNET K LOCK	8.1 8.9 8.12 8.16	COMPACT DROP DOWN W/STANDARD HINGES	8.54 8.58 8.61	K12 SYSTEM DROP DOWN W/KIMANA HINGES AND MAGNET K LOCK K12 SYSTEM DROP DOWN W/FLAP HINGES AND MAGNET K LOCK K12 SYSTEM DROP DOWN W/STANDARD HINGES AND K PUSH TECH	8.91 8.95 8.98	8
KRABY LIFT UP WITH STANDARD HINGES	8.1 8.9 8.12 8.16 8.20	COMPACT DROP DOWN W/STANDARD HINGES	8.54 8.58 8.61 8.64	K12 SYSTEM DROP DOWN W/KIMANA HINGES AND MAGNET K LOCK K12 SYSTEM DROP DOWN W/FLAP HINGES AND MAGNET K LOCK K12 SYSTEM DROP DOWN W/STANDARD HINGES AND K PUSH TECH K12 SYSTEM DROP DOWN W/KIMANA HINGES AND K PUSH TECH	8.91 8.95 8.98 8.101	8
KRABY LIFT UP WITH STANDARD HINGES	8.1 8.9 8.12 8.16 8.20 8.23	COMPACT DROP DOWN W/STANDARD HINGES	8.54 8.58 8.61 8.64 8.68	K12 SYSTEM DROP DOWN W/KIMANA HINGES AND MAGNET K LOCK K12 SYSTEM DROP DOWN W/FLAP HINGES AND MAGNET K LOCK K12 SYSTEM DROP DOWN W/STANDARD HINGES AND K PUSH TECH K12 SYSTEM DROP DOWN W/KIMANA HINGES AND K PUSH TECH K12 SYSTEM DROP DOWN W/FLAP HINGES AND K PUSH TECH	8.91 8.95 8.98 8.101 8.105	8
KRABY LIFT UP WITH STANDARD HINGES	8.1 8.9 8.12 8.16 8.20 8.23	COMPACT DROP DOWN W/STANDARD HINGES	8.54 8.58 8.61 8.64 8.68 8.71	K12 SYSTEM DROP DOWN W/KIMANA HINGES AND MAGNET K LOCK K12 SYSTEM DROP DOWN W/FLAP HINGES AND MAGNET K LOCK K12 SYSTEM DROP DOWN W/STANDARD HINGES AND K PUSH TECH K12 SYSTEM DROP DOWN W/KIMANA HINGES AND K PUSH TECH K12 SYSTEM DROP DOWN W/FLAP HINGES AND K PUSH TECH K12 SYSTEM DROP DOWN W/FLAP HINGES AND K PUSH TECH	8.91 8.95 8.98 8.101 8.105 8.108	8
RABY LIFT UP WITH STANDARD HINGES (RABY LIFT UP W/STANDARD HINGES AND K PUSH TECH (RABY DROP DOWN WITH STANDARD HINGES (RABY DROP DOWN W/KIMANA HINGES AND MAGNET K LOCK (RABY DROP DOWN W/FLAP HINGES AND K PUSH TECH (RABY DROP DOWN W/KIMANA HINGES AND K PUSH TECH (RABY DROP DOWN W/KIMANA HINGES AND K PUSH TECH (RABY DROP DOWN W/KIMANA HINGES AND K PUSH TECH (RABY DROP DOWN W/FLAP HINGES AND K PUSH TECH	8.1 8.9 8.12 8.16 8.20 8.23 8.26 8.30	COMPACT DROP DOWN W/STANDARD HINGES	8.54 8.58 8.61 8.64 8.68 8.71 8.72	K12 SYSTEM DROP DOWN W/KIMANA HINGES AND MAGNET K LOCK K12 SYSTEM DROP DOWN W/FLAP HINGES AND MAGNET K LOCK K12 SYSTEM DROP DOWN W/STANDARD HINGES AND K PUSH TECH K12 SYSTEM DROP DOWN W/KIMANA HINGES AND K PUSH TECH K12 SYSTEM DROP DOWN W/FLAP HINGES AND K PUSH TECH	8.91 8.95 8.98 8.101 8.105 8.108	8
RABY LIFT UP WITH STANDARD HINGES (RABY LIFT UP W/STANDARD HINGES AND K PUSH TECH (RABY DROP DOWN WITH STANDARD HINGES (RABY DROP DOWN W/KIMANA HINGES AND MAGNET K LOCK (RABY DROP DOWN W/FLAP HINGES AND MAGNET K LOCK (RABY DROP DOWN W/STANDARD HINGES AND K PUSH TECH (RABY DROP DOWN W/KIMANA HINGES AND K PUSH TECH (RABY DROP DOWN W/KIMANA HINGES AND K PUSH TECH (RABY DROP DOWN W/FLAP HINGES AND K PUSH TECH (RABY BRACKETS	8.1 8.9 8.12 8.16 8.20 8.23 8.26 8.30 8.33	COMPACT DROP DOWN W/STANDARD HINGES	8.54 8.58 8.61 8.64 8.68 8.71 8.72 8.76	K12 SYSTEM DROP DOWN W/KIMANA HINGES AND MAGNET K LOCK K12 SYSTEM DROP DOWN W/FLAP HINGES AND MAGNET K LOCK K12 SYSTEM DROP DOWN W/STANDARD HINGES AND K PUSH TECH K12 SYSTEM DROP DOWN W/KIMANA HINGES AND K PUSH TECH K12 SYSTEM DROP DOWN W/FLAP HINGES AND K PUSH TECH K12 SYSTEM DROP DOWN W/FLAP HINGES AND K PUSH TECH	8.91 8.95 8.98 8.101 8.105 8.108	8
RABY LIFT UP WITH STANDARD HINGES (RABY LIFT UP W/STANDARD HINGES AND K PUSH TECH (RABY DROP DOWN WITH STANDARD HINGES (RABY DROP DOWN W/KIMANA HINGES AND MAGNET K LOCK (RABY DROP DOWN W/FLAP HINGES AND MAGNET K LOCK (RABY DROP DOWN W/STANDARD HINGES AND K PUSH TECH (RABY DROP DOWN W/KIMANA HINGES AND K PUSH TECH (RABY DROP DOWN W/KIMANA HINGES AND K PUSH TECH (RABY BRACKETS (RABY ADAPTERS FOR ALUMINIUM FRAME DOOR	8.1 8.9 8.16 8.20 8.23 8.26 8.30 8.33 8.35	COMPACT DROP DOWN W/STANDARD HINGES 8 COMPACT DROP DOWN W/SIMANA HINGES AND MAGNET K LOCK 8 COMPACT DROP DOWN W/FLAP HINGES AND MAGNET K LOCK 8 COMPACT DROP DOWN W/STANDARD HINGES AND K PUSH TECH 8 COMPACT DROP DOWN W/SIMANA HINGES AND K PUSH TECH 8 COMPACT DROP DOWN W/FLAP HINGES AND K PUSH TECH 8 COMPACT BRACKETS 8 COMPACT DROP DOWN W/FLAP HINGES AND K PUSH TECH 8 K12 SYSTEM LIFT UP WITH STANDARD HINGES 8 K12 SYSTEM BRACKETS 8	8.54 8.58 8.61 8.64 8.68 8.71 8.72 8.76 8.80	K12 SYSTEM DROP DOWN W/KIMANA HINGES AND MAGNET K LOCK K12 SYSTEM DROP DOWN W/FLAP HINGES AND MAGNET K LOCK K12 SYSTEM DROP DOWN W/STANDARD HINGES AND K PUSH TECH K12 SYSTEM DROP DOWN W/KIMANA HINGES AND K PUSH TECH K12 SYSTEM DROP DOWN W/FLAP HINGES AND K PUSH TECH K12 SYSTEM DROP DOWN W/FLAP HINGES AND K PUSH TECH	8.91 8.95 8.98 8.101 8.105 8.108	8
KRABY LIFT UP WITH STANDARD HINGES (RABY LIFT UP WITH STANDARD HINGES AND K PUSH TECH (RABY DROP DOWN WITH STANDARD HINGES (RABY DROP DOWN WITH STANDARD HINGES AND MAGNET K LOCK (RABY DROP DOWN WITH AP HINGES AND MAGNET K LOCK (RABY DROP DOWN WISTANDARD HINGES AND K PUSH TECH (RABY DROP DOWN WITH AN HINGES AND K PUSH TECH (RABY DROP DOWN WITH AP HINGES AND K PUSH TECH (RABY BRACKETS (RABY ADAPTERS FOR ALUMINIUM FRAME DOOR COMPACT LIFT UP WITH STANDARD HINGES	8.1 8.9 8.16 8.20 8.23 8.26 8.30 8.33 8.35 8.39	COMPACT DROP DOWN W/STANDARD HINGES 8 COMPACT DROP DOWN W/KIMANA HINGES AND MAGNET K LOCK 8 COMPACT DROP DOWN W/FLAP HINGES AND MAGNET K LOCK 8 COMPACT DROP DOWN W/STANDARD HINGES AND K PUSH TECH 8 COMPACT DROP DOWN W/KIMANA HINGES AND K PUSH TECH 8 COMPACT DROP DOWN W/FLAP HINGES AND K PUSH TECH 8 COMPACT BRACKETS 8 K12 SYSTEM LIFT UP WITH STANDARD HINGES 8 K12 SYSTEM BRACKETS 8 K12 SYSTEM LIFT UP W/STANDARD HINGES 8 K12 SYSTEM LIFT UP W/STANDARD M/STANDARD M/ST	8.54 8.58 8.61 8.64 8.68 8.71 8.72 8.76 8.80	K12 SYSTEM DROP DOWN W/KIMANA HINGES AND MAGNET K LOCK K12 SYSTEM DROP DOWN W/FLAP HINGES AND MAGNET K LOCK K12 SYSTEM DROP DOWN W/STANDARD HINGES AND K PUSH TECH K12 SYSTEM DROP DOWN W/KIMANA HINGES AND K PUSH TECH K12 SYSTEM DROP DOWN W/FLAP HINGES AND K PUSH TECH K12 SYSTEM DROP DOWN W/FLAP HINGES AND K PUSH TECH	8.91 8.95 8.98 8.101 8.105 8.108	8
RABY LIFT UP WITH STANDARD HINGES (RABY LIFT UP W/STANDARD HINGES AND K PUSH TECH (RABY DROP DOWN WITH STANDARD HINGES (RABY DROP DOWN W/KIMANA HINGES AND MAGNET K LOCK (RABY DROP DOWN W/FLAP HINGES AND MAGNET K LOCK (RABY DROP DOWN W/STANDARD HINGES AND K PUSH TECH (RABY DROP DOWN W/LAP HINGES AND K PUSH TECH (RABY DROP DOWN W/LAP HINGES AND K PUSH TECH (RABY BRACKETS (RABY BRACKETS CRABY ADAPTERS FOR ALUMINIUM FRAME DOOR COMPACT LIFT UP WITH STANDARD HINGES COMPACT LIFT UP W/STANDARD HINGES AND K PUSH TECH	8.1 8.9 8.16 8.20 8.23 8.26 8.30 8.33 8.35 8.39	COMPACT DROP DOWN W/STANDARD HINGES 8 COMPACT DROP DOWN W/SIMANA HINGES AND MAGNET K LOCK 8 COMPACT DROP DOWN W/FLAP HINGES AND MAGNET K LOCK 8 COMPACT DROP DOWN W/STANDARD HINGES AND K PUSH TECH 8 COMPACT DROP DOWN W/SIMANA HINGES AND K PUSH TECH 8 COMPACT DROP DOWN W/FLAP HINGES AND K PUSH TECH 8 COMPACT BRACKETS 8 COMPACT DROP DOWN W/FLAP HINGES AND K PUSH TECH 8 K12 SYSTEM LIFT UP WITH STANDARD HINGES 8 K12 SYSTEM BRACKETS 8	8.54 8.58 8.61 8.64 8.68 8.71 8.72 8.76 8.80	K12 SYSTEM DROP DOWN W/KIMANA HINGES AND MAGNET K LOCK K12 SYSTEM DROP DOWN W/FLAP HINGES AND MAGNET K LOCK K12 SYSTEM DROP DOWN W/STANDARD HINGES AND K PUSH TECH K12 SYSTEM DROP DOWN W/KIMANA HINGES AND K PUSH TECH K12 SYSTEM DROP DOWN W/FLAP HINGES AND K PUSH TECH K12 SYSTEM DROP DOWN W/FLAP HINGES AND K PUSH TECH	8.91 8.95 8.98 8.101 8.105 8.108	8
KRABY LIFT UP WITH STANDARD HINGES (RABY LIFT UP WITH STANDARD HINGES AND K PUSH TECH (RABY DROP DOWN WITH STANDARD HINGES (RABY DROP DOWN WITH STANDARD HINGES AND MAGNET K LOCK (RABY DROP DOWN WITH AP HINGES AND MAGNET K LOCK (RABY DROP DOWN WISTANDARD HINGES AND K PUSH TECH (RABY DROP DOWN WITH AN HINGES AND K PUSH TECH (RABY DROP DOWN WITH AP HINGES AND K PUSH TECH (RABY BRACKETS (RABY ADAPTERS FOR ALUMINIUM FRAME DOOR COMPACT LIFT UP WITH STANDARD HINGES	8.1 8.9 8.16 8.20 8.23 8.26 8.30 8.33 8.35 8.39	COMPACT DROP DOWN W/STANDARD HINGES 8 COMPACT DROP DOWN W/KIMANA HINGES AND MAGNET K LOCK 8 COMPACT DROP DOWN W/FLAP HINGES AND MAGNET K LOCK 8 COMPACT DROP DOWN W/STANDARD HINGES AND K PUSH TECH 8 COMPACT DROP DOWN W/KIMANA HINGES AND K PUSH TECH 8 COMPACT DROP DOWN W/FLAP HINGES AND K PUSH TECH 8 COMPACT BRACKETS 8 K12 SYSTEM LIFT UP WITH STANDARD HINGES 8 K12 SYSTEM BRACKETS 8 K12 SYSTEM LIFT UP W/STANDARD HINGES 8 K12 SYSTEM LIFT UP W/STANDARD M/STANDARD M/ST	8.54 8.58 8.61 8.64 8.68 8.71 8.72 8.76 8.80	K12 SYSTEM DROP DOWN W/KIMANA HINGES AND MAGNET K LOCK K12 SYSTEM DROP DOWN W/FLAP HINGES AND MAGNET K LOCK K12 SYSTEM DROP DOWN W/STANDARD HINGES AND K PUSH TECH K12 SYSTEM DROP DOWN W/KIMANA HINGES AND K PUSH TECH K12 SYSTEM DROP DOWN W/FLAP HINGES AND K PUSH TECH K12 SYSTEM DROP DOWN W/FLAP HINGES AND K PUSH TECH	8.91 8.95 8.98 8.101 8.105 8.108	8
RABY LIFT UP WITH STANDARD HINGES (RABY LIFT UP W/STANDARD HINGES AND K PUSH TECH (RABY DROP DOWN WITH STANDARD HINGES (RABY DROP DOWN W/KIMANA HINGES AND MAGNET K LOCK (RABY DROP DOWN W/STANDARD HINGES AND K PUSH TECH (RABY DROP DOWN W/STANDARD HINGES AND K PUSH TECH (RABY DROP DOWN W/KIMANA HINGES AND K PUSH TECH (RABY DROP DOWN W/FLAP HINGES AND K PUSH TECH (RABY BRACKETS (RABY ADAPTERS FOR ALUMINIUM FRAME DOOR COMPACT LIFT UP WITH STANDARD HINGES 20MPACT LIFT UP W/STANDARD HINGES AND K PUSH TECH PUSH GATCHES AND MAGNETIC CATCH	8.1 8.9 8.12 8.16 8.20 8.23 8.30 8.33 8.35 8.39 8.47	COMPACT DROP DOWN W/STANDARD HINGES 8 COMPACT DROP DOWN W/KIMANA HINGES AND MAGNET K LOCK 8 COMPACT DROP DOWN W/FLAP HINGES AND MAGNET K LOCK 8 COMPACT DROP DOWN W/STANDARD HINGES AND K PUSH TECH 8 COMPACT DROP DOWN W/KIMANA HINGES AND K PUSH TECH 8 COMPACT DROP DOWN W/FLAP HINGES AND K PUSH TECH 8 COMPACT BRACKETS 8 K12 SYSTEM LIFT UP WITH STANDARD HINGES 8 K12 SYSTEM BRACKETS 8 K12 SYSTEM LIFT UP W/STANDARD HINGES 8 K12 SYSTEM LIFT UP W/STANDARD M/STANDARD M/ST	8.54 8.58 8.61 8.64 8.68 8.71 8.72 8.76 8.80 .8.82 8.85	K12 SYSTEM DROP DOWN W/KIMANA HINGES AND MAGNET K LOCK K12 SYSTEM DROP DOWN W/FLAP HINGES AND MAGNET K LOCK K12 SYSTEM DROP DOWN W/STANDARD HINGES AND K PUSH TECH K12 SYSTEM DROP DOWN W/KIMANA HINGES AND K PUSH TECH K12 SYSTEM DROP DOWN W/FLAP HINGES AND K PUSH TECH K12 SYSTEM DROP DOWN W/FLAP HINGES AND K PUSH TECH K12 SYSTEM ADAPTERS FOR ALLUMINIUM FRAME DOOR LINK	8.91 8.95 8.98 8.101 8.105 8.108	8
RABY LIFT UP WITH STANDARD HINGES (RABY LIFT UP W/STANDARD HINGES AND K PUSH TECH (RABY DROP DOWN WITH STANDARD HINGES (RABY DROP DOWN W/KIMANA HINGES AND MAGNET K LOCK (RABY DROP DOWN W/FLAP HINGES AND MAGNET K LOCK (RABY DROP DOWN W/STANDARD HINGES AND K PUSH TECH (RABY DROP DOWN W/STANDARD HINGES AND K PUSH TECH (RABY DROP DOWN W/FLAP HINGES AND K PUSH TECH (RABY BRACKETS (RABY BRACKETS (RABY ADAPTERS FOR ALUMINIUM FRAME DOOR COMPACT LIFT UP WITH STANDARD HINGES 20MPACT LIFT UP W/STANDARD HINGES AND K PUSH TECH PUSH GATCHES AND MAGNETIC CATCH K PUSH TECH	8.1 8.9 8.12 8.16 8.20 8.23 8.30 8.33 8.35 8.39 8.47	COMPACT DROP DOWN W/STANDARD HINGES 8 COMPACT DROP DOWN W/SIMANA HINGES AND MAGNET K LOCK 8 COMPACT DROP DOWN W/FLAP HINGES AND MAGNET K LOCK 8 COMPACT DROP DOWN W/SIMANA HINGES AND K PUSH TECH 8 COMPACT DROP DOWN W/FLAP HINGES AND K PUSH TECH 8 COMPACT DROP DOWN W/FLAP HINGES AND K PUSH TECH 8 COMPACT BRACKETS 8 COMPACT BRACKETS 8 K12 SYSTEM LIFT UP WITH STANDARD HINGES 8 K12 SYSTEM LIFT UP WITH STANDARD HINGES 8 K12 SYSTEM LIFT UP W/STANDARD HINGES AND K PUSH TECH 8 K12 SYSTEM LIFT UP W/STANDARD HINGES AND K PUSH TECH 8 K12 SYSTEM DROP DOWN WITH STANDARD HINGES 8	8.54 8.58 8.61 8.64 8.68 8.71 8.72 8.76 8.80 .8.82 8.85	K12 SYSTEM DROP DOWN W/KIMANA HINGES AND MAGNET K LOCK K12 SYSTEM DROP DOWN W/FLAP HINGES AND MAGNET K LOCK K12 SYSTEM DROP DOWN W/STANDARD HINGES AND K PUSH TECH K12 SYSTEM DROP DOWN W/KIMANA HINGES AND K PUSH TECH K12 SYSTEM DROP DOWN W/FLAP HINGES AND K PUSH TECH K12 SYSTEM DROP DOWN W/FLAP HINGES AND K PUSH TECH K12 SYSTEM ADAPTERS FOR ALLUMINIUM FRAME DOOR LINK	8.91 8.95 8.98 8.101 8.105 8.108	9
RABY LIFT UP WITH STANDARD HINGES (RABY LIFT UP W/STANDARD HINGES AND K PUSH TECH (RABY DROP DOWN WITH STANDARD HINGES (RABY DROP DOWN W/KIMANA HINGES AND MAGNET K LOCK (RABY DROP DOWN W/STANDARD HINGES AND K PUSH TECH (RABY DROP DOWN W/STANDARD HINGES AND K PUSH TECH (RABY DROP DOWN W/KIMANA HINGES AND K PUSH TECH (RABY DROP DOWN W/FLAP HINGES AND K PUSH TECH (RABY BRACKETS (RABY ADAPTERS FOR ALUMINIUM FRAME DOOR COMPACT LIFT UP WITH STANDARD HINGES 20MPACT LIFT UP W/STANDARD HINGES AND K PUSH TECH PUSH GATCHES AND MAGNETIC CATCH	8.1 8.9 8.12 8.16 8.20 8.23 8.30 8.33 8.35 8.39 8.47	COMPACT DROP DOWN W/STANDARD HINGES 8 COMPACT DROP DOWN W/SIMANA HINGES AND MAGNET K LOCK 8 COMPACT DROP DOWN W/FLAP HINGES AND MAGNET K LOCK 8 COMPACT DROP DOWN W/SIMANA HINGES AND K PUSH TECH 8 COMPACT DROP DOWN W/FLAP HINGES AND K PUSH TECH 8 COMPACT DROP DOWN W/FLAP HINGES AND K PUSH TECH 8 COMPACT BRACKETS 8 COMPACT BRACKETS 8 K12 SYSTEM LIFT UP WITH STANDARD HINGES 8 K12 SYSTEM LIFT UP WITH STANDARD HINGES 8 K12 SYSTEM LIFT UP W/STANDARD HINGES AND K PUSH TECH 8 K12 SYSTEM LIFT UP W/STANDARD HINGES AND K PUSH TECH 8 K12 SYSTEM DROP DOWN WITH STANDARD HINGES 8	8.54 8.58 8.61 8.64 8.68 8.71 8.72 8.76 8.80 .8.82 8.85	K12 SYSTEM DROP DOWN W/KIMANA HINGES AND MAGNET K LOCK K12 SYSTEM DROP DOWN W/FLAP HINGES AND MAGNET K LOCK K12 SYSTEM DROP DOWN W/STANDARD HINGES AND K PUSH TECH K12 SYSTEM DROP DOWN W/KIMANA HINGES AND K PUSH TECH K12 SYSTEM DROP DOWN W/FLAP HINGES AND K PUSH TECH K12 SYSTEM DROP DOWN W/FLAP HINGES AND K PUSH TECH K12 SYSTEM ADAPTERS FOR ALLUMINIUM FRAME DOOR LINK	8.91 8.95 8.98 8.101 8.105 8.108	9
RABY LIFT UP WITH STANDARD HINGES (RABY LIFT UP W/STANDARD HINGES AND K PUSH TECH (RABY DROP DOWN WITH STANDARD HINGES (RABY DROP DOWN W/KIMANA HINGES AND MAGNET K LOCK (RABY DROP DOWN W/FLAP HINGES AND MAGNET K LOCK (RABY DROP DOWN W/STANDARD HINGES AND K PUSH TECH (RABY DROP DOWN W/STANDARD HINGES AND K PUSH TECH (RABY DROP DOWN W/FLAP HINGES AND K PUSH TECH (RABY BRACKETS (RABY BRACKETS (RABY ADAPTERS FOR ALUMINIUM FRAME DOOR COMPACT LIFT UP WITH STANDARD HINGES 20MPACT LIFT UP W/STANDARD HINGES AND K PUSH TECH PUSH GATCHES AND MAGNETIC CATCH K PUSH TECH	8.1 8.9 8.16 8.20 8.23 8.26 8.30 8.35 8.35 8.39 8.47	COMPACT DROP DOWN W/STANDARD HINGES 8 COMPACT DROP DOWN W/SIMANA HINGES AND MAGNET K LOCK 8 COMPACT DROP DOWN W/FLAP HINGES AND MAGNET K LOCK 8 COMPACT DROP DOWN W/SIMANA HINGES AND K PUSH TECH 8 COMPACT DROP DOWN W/FLAP HINGES AND K PUSH TECH 8 COMPACT DROP DOWN W/FLAP HINGES AND K PUSH TECH 8 COMPACT BRACKETS 8 COMPACT BRACKETS 8 K12 SYSTEM LIFT UP WITH STANDARD HINGES 8 K12 SYSTEM LIFT UP WITH STANDARD HINGES 8 K12 SYSTEM LIFT UP W/STANDARD HINGES AND K PUSH TECH 8 K12 SYSTEM LIFT UP W/STANDARD HINGES AND K PUSH TECH 8 K12 SYSTEM DROP DOWN WITH STANDARD HINGES 8	8.54 8.58 8.61 8.64 8.68 8.71 8.72 8.76 8.80 .8.82 8.85	K12 SYSTEM DROP DOWN W/KIMANA HINGES AND MAGNET K LOCK K12 SYSTEM DROP DOWN W/FLAP HINGES AND MAGNET K LOCK K12 SYSTEM DROP DOWN W/STANDARD HINGES AND K PUSH TECH K12 SYSTEM DROP DOWN W/KIMANA HINGES AND K PUSH TECH K12 SYSTEM DROP DOWN W/FLAP HINGES AND K PUSH TECH K12 SYSTEM DROP DOWN W/FLAP HINGES AND K PUSH TECH K12 SYSTEM ADAPTERS FOR ALLUMINIUM FRAME DOOR LINK	8.91 8.95 8.101 8.105 8.108 8.112	9
RABY LIFT UP WITH STANDARD HINGES (RABY LIFT UP W/STANDARD HINGES AND K PUSH TECH (RABY DROP DOWN WITH STANDARD HINGES (RABY DROP DOWN W/KIMANA HINGES AND MAGNET K LOCK (RABY DROP DOWN W/FLAP HINGES AND MAGNET K LOCK (RABY DROP DOWN W/STANDARD HINGES AND K PUSH TECH (RABY DROP DOWN W/FLAP HINGES AND K PUSH TECH (RABY BRACKETS (RABY BRACKETS (RABY ADAPTERS FOR ALUMINIUM FRAME DOOR COMPACT LIFT UP WITH STANDARD HINGES COMPACT LIFT UP W/STANDARD HINGES AND K PUSH TECH LEVELLERS NTEGRATO WITH ZINC ALLOY FOOT	8.1 8.9 8.16 8.20 8.26 8.30 8.35 8.35 8.47	COMPACT DROP DOWN W/STANDARD HINGES 88 COMPACT DROP DOWN W/SIMANA HINGES AND MAGNET K LOCK 88 COMPACT DROP DOWN W/SIAP HINGES AND MAGNET K LOCK 88 COMPACT DROP DOWN W/SIANDARD HINGES AND K PUSH TECH 88 COMPACT DROP DOWN W/MANA HINGES AND K PUSH TECH 88 COMPACT DROP DOWN W/FIAP HINGES AND K PUSH TECH 88 COMPACT BRACKETS 88 COMPACT ADAPTERS FOR ALUMINIUM FRAME DOOR 8 K12 SYSTEM LIFT UP WITH STANDARD HINGES 8 K12 SYSTEM BRACKETS 8 K12 SYSTEM LIFT UP W/STANDARD HINGES AND K PUSH TECH 68 K12 SYSTEM LIFT UP W/STANDARD HINGES AND K PUSH TECH 68 K12 SYSTEM DROP DOWN WITH STANDARD HINGES 88 K12 SYSTEM DROP DOWN WITH STANDARD HINGES 88	8.54 8.58 8.61 8.64 8.68 8.71 8.72 8.76 8.80 .8.82 8.85	K12 SYSTEM DROP DOWN W/KIMANA HINGES AND MAGNET K LOCK K12 SYSTEM DROP DOWN W/FLAP HINGES AND MAGNET K LOCK K12 SYSTEM DROP DOWN W/STANDARD HINGES AND K PUSH TECH K12 SYSTEM DROP DOWN W/KIMANA HINGES AND K PUSH TECH K12 SYSTEM DROP DOWN W/FLAP HINGES AND K PUSH TECH K12 SYSTEM ADAPTERS FOR ALUMINIUM FRAME DOOR LINK	8.91 8.95 8.101 8.105 8.108 8.112	9
RABY LIFT UP WITH STANDARD HINGES RABY LIFT UP WSTANDARD HINGES AND K PUSH TECH KRABY DROP DOWN WITH STANDARD HINGES KRABY DROP DOWN WITH STANDARD HINGES KRABY DROP DOWN W/FLAP HINGES AND MAGNET K LOCK KRABY DROP DOWN W/STANDARD HINGES AND K PUSH TECH KRABY DROP DOWN W/STANDARD HINGES AND K PUSH TECH KRABY DROP DOWN W/FLAP HINGES AND K PUSH TECH KRABY BRACKETS KRABY BRACKETS KRABY ADAPTERS FOR ALUMINIUM FRAME DOOR COMPACT LIFT UP WITH STANDARD HINGES COMPACT LIFT UP W/STANDARD HINGES AND K PUSH TECH PUSH GATCHES AND MAGNETIC CATCH K PUSH TECH LEVELLERS NTEGRATO WITH ZINC ALLOY FOOT NTEGRATO WITH ENGINEERING PLASTIC FOOT	8.1 8.9 8.16 8.20 8.26 8.30 8.35 8.39 8.47	COMPACT DROP DOWN W/STANDARD HINGES 88 COMPACT DROP DOWN W/SIMANA HINGES AND MAGNET K LOCK 88 COMPACT DROP DOWN W/SIMANA HINGES AND MAGNET K LOCK 88 COMPACT DROP DOWN W/SIMANA HINGES AND K PUSH TECH 88 COMPACT DROP DOWN W/SIMANA HINGES AND K PUSH TECH 88 COMPACT DROP DOWN W/SIMANA HINGES AND K PUSH TECH 88 COMPACT BRACKETS 88 COMPACT ADAPTERS FOR ALUMINIUM FRAME DOOR 88 K12 SYSTEM LIFT UP WITH STANDARD HINGES 88 K12 SYSTEM DROP DOWN WITH STANDARD HINGES 88 K LOCK 9	8.54 8.58 8.61 8.64 8.68 8.71 8.72 8.76 8.80 .8.82 8.85 9.11	K12 SYSTEM DROP DOWN W/KIMANA HINGES AND MAGNET K LOCK K12 SYSTEM DROP DOWN W/FLAP HINGES AND MAGNET K LOCK K12 SYSTEM DROP DOWN W/STANDARD HINGES AND K PUSH TECH K12 SYSTEM DROP DOWN W/FLAP HINGES AND K PUSH TECH K12 SYSTEM DROP DOWN W/FLAP HINGES AND K PUSH TECH K12 SYSTEM DROP DOWN W/FLAP HINGES AND K PUSH TECH K12 SYSTEM ADAPTERS FOR ALLJMINIUM FRAME DOOR LINK	8.91 8.95 8.101 8.105 8.108 8.112	9
RABY LIFT UP WITH STANDARD HINGES (RABY LIFT UP W/STANDARD HINGES AND K PUSH TECH (RABY DROP DOWN WITH STANDARD HINGES (RABY DROP DOWN W/KIMANA HINGES AND MAGNET K LOCK (RABY DROP DOWN W/STANDARD HINGES AND K PUSH TECH (RABY DROP DOWN W/STANDARD HINGES AND K PUSH TECH (RABY DROP DOWN W/STANDARD HINGES AND K PUSH TECH (RABY DROP DOWN W/FLAP HINGES AND K PUSH TECH (RABY BRACKETS (RABY ADAPTERS FOR ALUMINIUM FRAME DOOR COMPACT LIFT UP WITH STANDARD HINGES 20MPACT LIFT UP W/STANDARD HINGES AND K PUSH TECH PUSH GATGHES AND MAGNETIC CATCH K PUSH TECH LEVELLERS NTEGRATO WITH ZINC ALLOY FOOT NTEGRATO WITH ENGINEERING PLASTIC FOOT NTEGRATO SPACERS	8.18.98.168.208.238.338.358.398.47	COMPACT DROP DOWN W/STANDARD HINGES 8 COMPACT DROP DOWN W/SIMANA HINGES AND MAGNET K LOCK 8 COMPACT DROP DOWN W/SIMANA HINGES AND MAGNET K LOCK 8 COMPACT DROP DOWN W/SIMANA HINGES AND K PUSH TECH 8 COMPACT DROP DOWN W/SIMANA HINGES AND K PUSH TECH 8 COMPACT DROP DOWN W/FLAP HINGES AND K PUSH TECH 8 COMPACT BRACKETS 8 COMPACT ADAPTERS FOR ALUMINIUM FRAME DOOR 8 K12 SYSTEM LIFT UP WITH STANDARD HINGES 8 K12 SYSTEM LIFT UP W/STANDARD HINGES AND K PUSH TECH 8 K12 SYSTEM LIFT UP W/STANDARD HINGES AND K PUSH TECH 8 K12 SYSTEM DROP DOWN WITH STANDARD HINGES 8 K LOCK 9 DEDALO 10 LEVELLER Ø14 10	8.54 8.58 8.61 8.64 8.68 8.71 8.72 8.76 8.80 8.82 9.11	K12 SYSTEM DROP DOWN W/KIMANA HINGES AND MAGNET K LOCK K12 SYSTEM DROP DOWN W/FLAP HINGES AND MAGNET K LOCK K12 SYSTEM DROP DOWN W/STANDARD HINGES AND K PUSH TECH K12 SYSTEM DROP DOWN W/FLAP HINGES AND K PUSH TECH K12 SYSTEM DROP DOWN W/FLAP HINGES AND K PUSH TECH K12 SYSTEM DROP DOWN W/FLAP HINGES AND K PUSH TECH K12 SYSTEM ADAPTERS FOR ALLJMINIUM FRAME DOOR LINK	8.91 8.95 8.101 8.105 8.108 8.112	9
RABY LIFT UP WITH STANDARD HINGES (RABY LIFT UP WSTANDARD HINGES AND K PUSH TECH (RABY DROP DOWN WITH STANDARD HINGES (RABY DROP DOWN WITH STANDARD HINGES (RABY DROP DOWN W/FLAP HINGES AND MAGNET K LOCK (RABY DROP DOWN W/STANDARD HINGES AND K PUSH TECH (RABY DROP DOWN W/FLAP HINGES AND K PUSH TECH (RABY DROP DOWN W/FLAP HINGES AND K PUSH TECH (RABY BRACKETS (RABY BRACKETS (RABY ADAPTERS FOR ALUMINIUM FRAME DOOR COMPACT LIFT UP WITH STANDARD HINGES COMPACT LIFT UP W/STANDARD HINGES AND K PUSH TECH PUSH GATCHES AND MAGNETIC GATCH K PUSH TECH LEVELLERS NTEGRATO WITH LINC ALLOY FOOT NTEGRATO SPACERS NTEGRATO SPACERS NTEGRATO SPACERS NTEGRATO Z	8.18.98.168.208.238.338.358.398.47	COMPACT DROP DOWN W/STANDARD HINGES 88 COMPACT DROP DOWN W/SIMANA HINGES AND MAGNET K LOCK 88 COMPACT DROP DOWN W/SIAP HINGES AND MAGNET K LOCK 88 COMPACT DROP DOWN W/SIAP HINGES AND K PUSH TECH 88 COMPACT DROP DOWN W/SIAMANA HINGES AND K PUSH TECH 88 COMPACT DROP DOWN W/SIAP HINGES AND K PUSH TECH 88 COMPACT BRACKETS 88 COMPACT ADAPTERS FOR ALUMINIUM FRAME DOOR 8 K12 SYSTEM LIFT UP WITH STANDARD HINGES 88 K12 SYSTEM BRACKETS 88 K12 SYSTEM BRACKETS 88 K12 SYSTEM DROP DOWN WITH STANDARD HINGES 88 K12 SYSTEM DROP DOWN WITH STANDARD HINGES 88 K 10 SYSTEM DROP DOWN WITH STANDARD HINGES 88 K LOCK 99 DEDALO 10 LEVELLER Ø14 10 REKORD 12 10	8.54 8.58 8.61 8.64 8.68 8.71 8.72 8.76 8.80 8.82 9.11	K12 SYSTEM DROP DOWN W/KIMANA HINGES AND MAGNET K LOCK K12 SYSTEM DROP DOWN W/FLAP HINGES AND MAGNET K LOCK K12 SYSTEM DROP DOWN W/STANDARD HINGES AND K PUSH TECH K12 SYSTEM DROP DOWN W/FLAP HINGES AND K PUSH TECH K12 SYSTEM DROP DOWN W/FLAP HINGES AND K PUSH TECH K12 SYSTEM DROP DOWN W/FLAP HINGES AND K PUSH TECH K12 SYSTEM ADAPTERS FOR ALLJMINIUM FRAME DOOR LINK	8.91 8.95 8.101 8.105 8.108 8.112	9 10
RABY LIFT UP WITH STANDARD HINGES (RABY LIFT UP W/STANDARD HINGES AND K PUSH TECH (RABY DROP DOWN WITH STANDARD HINGES (RABY DROP DOWN W/KIMANA HINGES AND MAGNET K LOCK (RABY DROP DOWN W/STANDARD HINGES AND K PUSH TECH (RABY DROP DOWN W/STANDARD HINGES AND K PUSH TECH (RABY DROP DOWN W/STANDARD HINGES AND K PUSH TECH (RABY DROP DOWN W/FLAP HINGES AND K PUSH TECH (RABY BRACKETS (RABY ADAPTERS FOR ALUMINIUM FRAME DOOR COMPACT LIFT UP WITH STANDARD HINGES 20MPACT LIFT UP W/STANDARD HINGES AND K PUSH TECH PUSH GATGHES AND MAGNETIC CATCH K PUSH TECH LEVELLERS NTEGRATO WITH ZINC ALLOY FOOT NTEGRATO WITH ENGINEERING PLASTIC FOOT NTEGRATO SPACERS	8.18.98.168.208.238.338.358.398.47	COMPACT DROP DOWN W/STANDARD HINGES 88 COMPACT DROP DOWN W/SIMANA HINGES AND MAGNET K LOCK 88 COMPACT DROP DOWN W/SIAP HINGES AND MAGNET K LOCK 88 COMPACT DROP DOWN W/SIADARD HINGES AND K PUSH TECH 88 COMPACT DROP DOWN W/FIAP HINGES AND K PUSH TECH 88 COMPACT DROP DOWN W/FIAP HINGES AND K PUSH TECH 88 COMPACT BRACKETS 88 COMPACT ADAPTERS FOR ALUMINIUM FRAME DOOR 8 K12 SYSTEM LIFT UP WITH STANDARD HINGES 8 K12 SYSTEM BRACKETS 88 K12 SYSTEM LIFT UP W/STANDARD HINGES AND K PUSH TECH 88 K12 SYSTEM LIFT UP W/STANDARD HINGES AND K PUSH TECH 88 K12 SYSTEM DROP DOWN WITH STANDARD HINGES 88 K LOCK 9 DEDALO 10 LEVELLER Ø14 10 REKORD 12 10 ATACAMA 10	8.54 8.58 8.61 8.64 8.71 8.72 8.76 8.80 8.82 8.85 9.11	K12 SYSTEM DROP DOWN W/KIMANA HINGES AND MAGNET K LOCK K12 SYSTEM DROP DOWN W/FLAP HINGES AND MAGNET K LOCK K12 SYSTEM DROP DOWN W/STANDARD HINGES AND K PUSH TECH K12 SYSTEM DROP DOWN W/KIMANA HINGES AND K PUSH TECH K12 SYSTEM DROP DOWN W/FLAP HINGES AND K PUSH TECH K12 SYSTEM ADAPTERS FOR ALLUMINIUM FRAME DOOR LINK K PUSH TECH AND K LOCK DOOR PLATES ATACAMA J	8.91 8.95 8.101 8.105 8.108 8.112	9 10
RABY LIFT UP WITH STANDARD HINGES (RABY LIFT UP WSTANDARD HINGES AND K PUSH TECH (RABY DROP DOWN WITH STANDARD HINGES (RABY DROP DOWN WITH STANDARD HINGES (RABY DROP DOWN W/FLAP HINGES AND MAGNET K LOCK (RABY DROP DOWN W/STANDARD HINGES AND K PUSH TECH (RABY DROP DOWN W/FLAP HINGES AND K PUSH TECH (RABY DROP DOWN W/FLAP HINGES AND K PUSH TECH (RABY BRACKETS (RABY BRACKETS (RABY ADAPTERS FOR ALUMINIUM FRAME DOOR COMPACT LIFT UP WITH STANDARD HINGES COMPACT LIFT UP W/STANDARD HINGES AND K PUSH TECH PUSH GATCHES AND MAGNETIC GATCH K PUSH TECH LEVELLERS NTEGRATO WITH LINC ALLOY FOOT NTEGRATO SPACERS NTEGRATO SPACERS NTEGRATO SPACERS NTEGRATO Z	8.18.98.128.168.208.238.338.358.398.47 IES9.1	COMPACT DROP DOWN W/STANDARD HINGES 88 COMPACT DROP DOWN W/SIMANA HINGES AND MAGNET K LOCK 88 COMPACT DROP DOWN W/SIAP HINGES AND MAGNET K LOCK 88 COMPACT DROP DOWN W/SIAP HINGES AND K PUSH TECH 88 COMPACT DROP DOWN W/SIAMANA HINGES AND K PUSH TECH 88 COMPACT DROP DOWN W/SIAP HINGES AND K PUSH TECH 88 COMPACT BRACKETS 88 COMPACT ADAPTERS FOR ALUMINIUM FRAME DOOR 8 K12 SYSTEM LIFT UP WITH STANDARD HINGES 88 K12 SYSTEM BRACKETS 88 K12 SYSTEM BRACKETS 88 K12 SYSTEM DROP DOWN WITH STANDARD HINGES 88 K12 SYSTEM DROP DOWN WITH STANDARD HINGES 88 K 10 SYSTEM DROP DOWN WITH STANDARD HINGES 88 K LOCK 99 DEDALO 10 LEVELLER Ø14 10 REKORD 12 10	8.54 8.58 8.61 8.64 8.71 8.72 8.76 8.80 8.82 8.85 9.11	K12 SYSTEM DROP DOWN W/KIMANA HINGES AND MAGNET K LOCK K12 SYSTEM DROP DOWN W/FLAP HINGES AND MAGNET K LOCK K12 SYSTEM DROP DOWN W/STANDARD HINGES AND K PUSH TECH K12 SYSTEM DROP DOWN W/FLAP HINGES AND K PUSH TECH K12 SYSTEM DROP DOWN W/FLAP HINGES AND K PUSH TECH K12 SYSTEM DROP DOWN W/FLAP HINGES AND K PUSH TECH K12 SYSTEM ADAPTERS FOR ALLJMINIUM FRAME DOOR LINK	8.91 8.95 8.101 8.105 8.108 8.112	9 10
RABY LIFT UP WITH STANDARD HINGES (RABY LIFT UP W/STANDARD HINGES AND K PUSH TECH (RABY DROP DOWN WITH STANDARD HINGES (RABY DROP DOWN W/KIMANA HINGES AND MAGNET K LOCK (RABY DROP DOWN W/STANDARD HINGES AND K PUSH TECH (RABY DROP DOWN W/STANDARD HINGES AND K PUSH TECH (RABY DROP DOWN W/STANDARD HINGES AND K PUSH TECH (RABY BRACKETS (RABY ADAPTERS FOR ALUMINIUM FRAME DOOR COMPACT LIFT UP WITH STANDARD HINGES 20MPACT LIFT UP W/STANDARD HINGES AND K PUSH TECH PUSH GATGHES AND MAGNETIC CATCH K PUSH TECH LEVELLERS NTEGRATO WITH ZINC ALLOY FOOT NTEGRATO SPACERS NTEGRATO SPACERS NTEGRATO Z	8.18.98.128.168.208.238.338.358.398.47 IES9.1	COMPACT DROP DOWN W/STANDARD HINGES 88 COMPACT DROP DOWN W/SIMANA HINGES AND MAGNET K LOCK 88 COMPACT DROP DOWN W/SIAP HINGES AND MAGNET K LOCK 88 COMPACT DROP DOWN W/SIADARD HINGES AND K PUSH TECH 88 COMPACT DROP DOWN W/FIAP HINGES AND K PUSH TECH 88 COMPACT DROP DOWN W/FIAP HINGES AND K PUSH TECH 88 COMPACT BRACKETS 88 COMPACT ADAPTERS FOR ALUMINIUM FRAME DOOR 8 K12 SYSTEM LIFT UP WITH STANDARD HINGES 8 K12 SYSTEM BRACKETS 88 K12 SYSTEM LIFT UP W/STANDARD HINGES AND K PUSH TECH 88 K12 SYSTEM LIFT UP W/STANDARD HINGES AND K PUSH TECH 88 K12 SYSTEM DROP DOWN WITH STANDARD HINGES 88 K LOCK 9 DEDALO 10 LEVELLER Ø14 10 REKORD 12 10 ATACAMA 10	8.54 8.58 8.61 8.64 8.71 8.72 8.76 8.80 8.82 8.85 9.11	K12 SYSTEM DROP DOWN W/KIMANA HINGES AND MAGNET K LOCK K12 SYSTEM DROP DOWN W/FLAP HINGES AND MAGNET K LOCK K12 SYSTEM DROP DOWN W/STANDARD HINGES AND K PUSH TECH K12 SYSTEM DROP DOWN W/KIMANA HINGES AND K PUSH TECH K12 SYSTEM DROP DOWN W/FLAP HINGES AND K PUSH TECH K12 SYSTEM ADAPTERS FOR ALLUMINIUM FRAME DOOR LINK K PUSH TECH AND K LOCK DOOR PLATES ATACAMA J	8.91 8.95 8.101 8.105 8.108 8.112	9 10
RABY LIFT UP WITH STANDARD HINGES (RABY LIFT UP WSTANDARD HINGES AND K PUSH TECH (RABY DROP DOWN WITH STANDARD HINGES (RABY DROP DOWN WITH STANDARD HINGES (RABY DROP DOWN W/KIMANA HINGES AND MAGNET K LOCK (RABY DROP DOWN W/STANDARD HINGES AND K PUSH TECH (RABY DROP DOWN W/STANDARD HINGES AND K PUSH TECH (RABY DROP DOWN W/FLAP HINGES AND K PUSH TECH (RABY BRACKETS (RABY BRACKETS (RABY ADAPTERS FOR ALUMINIUM FRAME DOOR COMPACT LIFT UP WITH STANDARD HINGES COMPACT LIFT UP W/STANDARD HINGES AND K PUSH TECH PUSH GATCHES AND MAGNETIC GATCH K PUSH TECH LEVELLERS NTEGRATO WITH ENGINEERING PLASTIC FOOT NTEGRATO SPACERS NTEGRATO Z HINGES KIMANA.	8.18.98.128.168.208.238.238.358.398.319.1	COMPACT DROP DOWN W/STANDARD HINGES 88 COMPACT DROP DOWN W/SIMANA HINGES AND MAGNET K LOCK 88 COMPACT DROP DOWN W/SIAP HINGES AND MAGNET K LOCK 88 COMPACT DROP DOWN W/SIANDARD HINGES AND K PUSH TECH 88 COMPACT DROP DOWN W/SIANDARD HINGES AND K PUSH TECH 88 COMPACT DROP DOWN W/SIANDARD HINGES AND K PUSH TECH 88 COMPACT BRACKETS 88 COMPACT ADAPTERS FOR ALUMINIUM FRAME DOOR 88 K12 SYSTEM LIFT UP WITH STANDARD HINGES 88 K12 SYSTEM BRACKETS 88 K12 SYSTEM BRACKETS 88 K12 SYSTEM UFT UP WITH STANDARD HINGES 88 K12 SYSTEM UFT UP WITH STANDARD HINGES 88 K12 SYSTEM UFT UP WITH STANDARD HINGES 88 K 12 SYSTEM DROP DOWN WITH STANDARD HINGES 88 K 12 SYSTEM DROP DOWN WITH STANDARD HINGES 88 K 14 SYSTEM DROP DOWN WITH STANDARD HINGES 88 K 15 SYSTEM DROP DOWN WITH STANDARD HINGES 88 K 16 SYSTEM DROP DOWN WITH STANDARD HINGES 88 K 17 SYSTEM DROP DOWN WITH STANDARD HINGES 88 K 18 SYSTEM DROP DOWN WITH STANDARD HINGES 88 K 19 SYSTEM DROP DOWN WITH STANDARD HINGES 88 K 10 SYSTEM DROP DOWN WITH STANDARD HINGES 88 K 10 SYSTEM DROP DOWN WITH STANDARD HINGES 88 K 10 SYSTEM DROP DOWN WITH STANDARD HINGES 88 K 10 SYSTEM DROP DOWN WITH STANDARD HINGES 88 K 10 SYSTEM DROP DOWN WITH STANDARD HINGES 88 K 10 SYSTEM DROP DOWN WITH STANDARD HINGES 88 K 10 SYSTEM DROP DOWN WITH STANDARD HINGES 88 K 10 SYSTEM DROP DOWN WITH STANDARD HINGES 88 K 10 SYSTEM DROP DOWN WITH STANDARD HINGES 88 K 10 SYSTEM DROP DOWN WITH STANDARD HINGES 88 K 10 SYSTEM DROP DOWN WITH STANDARD HINGES 88 K 10 SYSTEM DROP DOWN WITH STANDARD HINGES 88 K 10 SYSTEM DROP DOWN WITH STANDARD HINGES 88 K 10 SYSTEM DROP DOWN WITH STANDARD HINGES 88 K 11 SYSTEM DROP DOWN WITH STANDARD HINGES 88 K 11 SYSTEM DROP DOWN WITH STANDARD HINGES 88 K 11 SYSTEM DROP DOWN WITH STANDARD HINGES 88 K 11 SYSTEM DROP DOWN WITH STANDARD HINGES 88 K 12 SYSTEM DROP DOWN WITH STANDARD HINGES 88 K 12 SYSTEM DROP DOWN WITH STANDARD HINGES 88 K 12 SYSTEM DROP DOWN WITH STANDARD HINGES 88 K 12 SYSTEM DROP DOWN WITH STANDARD HINGES 88 K 12 SYSTEM DROP DOWN WITH STANDARD HINGES 88 K 12 SYSTEM DROP DOWN WITH S	8.54 8.58 8.61 8.62 8.63 8.71 8.72 8.76 8.80 8.82 9.11	K12 SYSTEM DROP DOWN W/KIMANA HINGES AND MAGNET K LOCK K12 SYSTEM DROP DOWN W/FLAP HINGES AND MAGNET K LOCK K12 SYSTEM DROP DOWN W/STANDARD HINGES AND K PUSH TECH K12 SYSTEM DROP DOWN W/KIMANA HINGES AND K PUSH TECH K12 SYSTEM DROP DOWN W/FLAP HINGES AND K PUSH TECH K12 SYSTEM ADAPTERS FOR ALLUMINIUM FRAME DOOR LINK K PUSH TECH AND K LOCK DOOR PLATES ATACAMA J ATACAMA J ATACAMA J	8.91 8.95 8.101 8.105 8.108 8.112	9 10
RABY LIFT UP WITH STANDARD HINGES KRABY LIFT UP WSTANDARD HINGES AND K PUSH TECH KRABY DROP DOWN WITH STANDARD HINGES KRABY DROP DOWN WITH STANDARD HINGES KRABY DROP DOWN W/FLAP HINGES AND MAGNET K LOCK KRABY DROP DOWN W/FLAP HINGES AND K PUSH TECH KRABY DROP DOWN W/FLAP HINGES AND K PUSH TECH KRABY DROP DOWN W/FLAP HINGES AND K PUSH TECH KRABY BRACKETS KRABY ADAPTERS FOR ALUMINIUM FRAME DOOR COMPACT LIFT UP WITH STANDARD HINGES COMPACT LIFT UP W/STANDARD HINGES AND K PUSH TECH PUSH GATCHES AND MAGNETIC CATCH K PUSH TECH LEVELLERS NTEGRATO WITH ZINC ALLOY FOOT NTEGRATO SPACERS NTEGRATO Z HINGES KIMANA	8.18.98.128.168.208.238.268.308.358.399.110.110.7 .10.16 .10.18	COMPACT DROP DOWN W/STANDARD HINGES 88 COMPACT DROP DOWN W/SIMANA HINGES AND MAGNET KLOCK 88 COMPACT DROP DOWN W/SIAP HINGES AND MAGNET KLOCK 88 COMPACT DROP DOWN W/SIAD HINGES AND K PUSH TECH 88 COMPACT DROP DOWN W/SIAD HINGES AND K PUSH TECH 88 COMPACT DROP DOWN W/SIAD HINGES AND K PUSH TECH 88 COMPACT BRACKETS 88 COMPACT ADAPTERS FOR ALUMINIUM FRAME DOOR 88 K12 SYSTEM LIFT UP WITH STANDARD HINGES 88 K12 SYSTEM BRACKETS 88 K12 SYSTEM LIFT UP WITH STANDARD HINGES 88 K12 SYSTEM LIFT UP WITH STANDARD HINGES 88 K12 SYSTEM LIFT UP WITH STANDARD HINGES 88 K12 SYSTEM DROP DOWN WITH STANDARD HINGES 88 K 12 SYSTEM DROP DOWN WITH STANDARD HINGES 88 K 12 SYSTEM DROP DOWN WITH STANDARD HINGES 88 K 13 SYSTEM DROP DOWN WITH STANDARD HINGES 88 K 14 SYSTEM DROP DOWN WITH STANDARD HINGES 88 K 15 SYSTEM DROP DOWN WITH STANDARD HINGES 88 K 16 CK 99 DEDALO 10 LEVELLER Ø14 10 ATACAMA 10 KIMANA ADAPTERS 11.5	8.54 8.58 8.61 8.64 8.68 8.71 8.72 8.76 8.80 0.20 0.23 0.23 0.23 0.34	K12 SYSTEM DROP DOWN W/KIMANA HINGES AND MAGNET K LOCK K12 SYSTEM DROP DOWN W/KIAP HINGES AND MAGNET K LOCK K12 SYSTEM DROP DOWN W/KIADAD HINGES AND K PUSH TECH K12 SYSTEM DROP DOWN W/KIMANA HINGES AND K PUSH TECH K12 SYSTEM DROP DOWN W/FIAP HINGES AND K PUSH TECH K12 SYSTEM ADAPTERS FOR ALLUMINIUM FRAME DOOR LINK K PUSH TECH AND K LOCK DOOR PLATES ATACAMA J ATACAMA J ATACAMA J ATACAMA J WITH HEIGHT ADAPTER KIMANA SPACERS LIBRA H7 DOWEL FIXING WITHOUT "PEG JOINT"	8.91 8.95 8.101 8.105 8.108 9.14 9.14 9.14	9 10 11
RABY LIFT UP WITH STANDARD HINGES (RABY LIFT UP W/STANDARD HINGES AND K PUSH TECH (RABY DROP DOWN WITH STANDARD HINGES (RABY DROP DOWN W/KIMANA HINGES AND MAGNET K LOCK (RABY DROP DOWN W/STANDARD HINGES AND K PUSH TECH (RABY DROP DOWN W/STANDARD HINGES AND K PUSH TECH (RABY DROP DOWN W/KIMANA HINGES AND K PUSH TECH (RABY DROP DOWN W/FLAP HINGES AND K PUSH TECH (RABY BRACKETS (RABY ADAPTERS FOR ALUMINIUM FRAME DOOR COMPACT LIFT UP WITH STANDARD HINGES COMPACT LIFT UP W/STANDARD HINGES AND K PUSH TECH PUSH CATCHES AND MAGNIETIC CATCH K PUSH TECH LEVELLERS NTEGRATO WITH ZINC ALLOY FOOT NTEGRATO SPACERS	8.18.208.208.238.268.238.358.398.479.1	COMPACT DROP DOWN W/STANDARD HINGES 88 COMPACT DROP DOWN W/SIMANA HINGES AND MAGNET K LOCK 88 COMPACT DROP DOWN W/SIAP HINGES AND MAGNET K LOCK 88 COMPACT DROP DOWN W/SIAP HINGES AND K PUSH TECH 88 COMPACT DROP DOWN W/SIANDARD HINGES AND K PUSH TECH 88 COMPACT DROP DOWN W/FIAP HINGES AND K PUSH TECH 88 COMPACT BRACKETS 88 COMPACT ADAPTERS FOR ALUMINIUM FRAME DOOR 88 K12 SYSTEM LIFT UP WITH STANDARD HINGES 88 K12 SYSTEM LIFT UP WITH STANDARD HINGES 88 K12 SYSTEM BRACKETS 88 K12 SYSTEM BRACKETS 88 K12 SYSTEM DROP DOWN WITH STANDARD HINGES 88 K LOCK 99 DEDALO 10 LEVELLER Ø14 10 REKORD 12 10 ATACAMA 10 KIMANA ADAPTERS 11.58 LIBRA H6 AND LBRA CH LIVING SETTINGS 12 LIBRA H6 AND LBRA CH LIVING SETTINGS 12 LIBRA CH 12	8.54 8.58 8.61 8.61 8.62 8.71 8.72 8.76 8.80 0.20 0.23 0.23 0.24 0.34	K12 SYSTEM DROP DOWN W/KIMANA HINGES AND MAGNET K LOCK K12 SYSTEM DROP DOWN W/FLAP HINGES AND MAGNET K LOCK K12 SYSTEM DROP DOWN W/STANDARD HINGES AND K PUSH TECH K12 SYSTEM DROP DOWN W/KIMANA HINGES AND K PUSH TECH K12 SYSTEM DROP DOWN W/FLAP HINGES AND K PUSH TECH K12 SYSTEM ADAPTERS FOR ALLUMINIUM FRAME DOOR LINK K PUSH TECH AND K LOCK DOOR PLATES ATACAMA J ATACAMA J ATACAMA J ATACAMA J WITH HEIGHT ADAPTER KIMANA SPACERS LIBRA H7 DOWEL FIXING WITHOUT "PEG JOINT" LIBRA H7 AND LIBRA CH LIVING SETTINGS	8.91 8.95 8.101 8.105 8.108 9.14 9.14 9.14	9 10
RABY LIFT UP WITH STANDARD HINGES (RABY LIFT UP W/STANDARD HINGES AND K PUSH TECH (RABY DROP DOWN WITH STANDARD HINGES	8.18.208.208.238.268.238.358.379.110.110.110.1610.18	COMPACT DROP DOWN W/STANDARD HINGES 88 COMPACT DROP DOWN W/SIMANA HINGES AND MAGNET K LOCK 88 COMPACT DROP DOWN W/SIAP HINGES AND MAGNET K LOCK 88 COMPACT DROP DOWN W/SIAP HINGES AND K PUSH TECH 88 COMPACT DROP DOWN W/SIANDARD HINGES AND K PUSH TECH 88 COMPACT DROP DOWN W/FLAP HINGES AND K PUSH TECH 88 COMPACT BRACKETS 88 COMPACT ADAPTERS FOR ALUMINIUM FRAME DOOR 88 K12 SYSTEM LIFT UP WITH STANDARD HINGES 88 K12 SYSTEM DROP DOWN WITH STANDARD HINGES 88 K LOCK 99 DEDALO 10 LEVELLER Ø14 10 REKORD 12 10 ATACAMA 10 KIMANA ADAPTERS 11.5 LIBRA H6 AND LBRA CH LIVING SETTINGS 12 LIBRA CH 12 LIBRA H7 APPLICATIONS 12	8.54 8.58 8.61 8.68 8.71 8.72 8.76 8.80 9.11 0.20 0.23 0.28 0.34	K12 SYSTEM DROP DOWN W/KIMANA HINGES AND MAGNET K LOCK K12 SYSTEM DROP DOWN W/KIAP HINGES AND MAGNET K LOCK K12 SYSTEM DROP DOWN W/STANDARD HINGES AND K PUSH TECH K12 SYSTEM DROP DOWN W/KIMANA HINGES AND K PUSH TECH K12 SYSTEM DROP DOWN W/FIMANA HINGES AND K PUSH TECH K12 SYSTEM ADAPTERS FOR ALLUMINIUM FRAME DOOR LINK K PUSH TECH AND K LOCK DOOR PLATES ATACAMA J ATACAMA J ATACAMA J WITH HEIGHT ADAPTER KIMANA SPACERS LIBRA H7 DOWEL FIXING WITHOUT "PEG JOINT" LIBRA H7 AND LIBRA CH LIVING SETTINGS LIBRA H7 AND LIBRA CH APPLICATIONS	8.918.958.988.1018.1058.1088.1129.149.1410.3811.7	9 10
RABY LIFT UP WITH STANDARD HINGES (RABY LIFT UP W/STANDARD HINGES AND K PUSH TECH (RABY DROP DOWN WITH STANDARD HINGES (RABY DROP DOWN WITH STANDARD HINGES (RABY DROP DOWN W/KIMANA HINGES AND MAGNET K LOCK (RABY DROP DOWN W/STANDARD HINGES AND K PUSH TECH (RABY DROP DOWN W/KIMANA HINGES AND K PUSH TECH (RABY DROP DOWN W/KIMANA HINGES AND K PUSH TECH (RABY BRACKETS (RABY BRACKETS (RABY ADAPTERS FOR ALUMINIUM FRAME DOOR COMPACT LIFT UP WITH STANDARD HINGES COMPACT LIFT UP WITH STANDARD HINGES COMPACT LIFT UP W/STANDARD HINGES AND K PUSH TECH PUSH CATCHES AND MACNIETIC CATCH K PUSH TECH LEVELLERS NTEGRATO WITH ZINC ALLOY FOOT NTEGRATO WITH ENGINEERING PLASTIC FOOT NTEGRATO SPACERS NTEGRATO Z HINGES KIMANA 1 HANGERS LIBRA H1 - H2 - H3 - H4 LIVING SETTINGS LIBRA H1 LIBRA H2	8.18.208.238.338.359.19.110.110.110.1610.18	COMPACT DROP DOWN W/STANDARD HINGES 88 COMPACT DROP DOWN W/SIMANA HINGES AND MAGNET K LOCK 88 COMPACT DROP DOWN W/SIAP HINGES AND MAGNET K LOCK 88 COMPACT DROP DOWN W/SIADARD HINGES AND K PUSH TECH 88 COMPACT DROP DOWN W/FIAP HINGES AND K PUSH TECH 88 COMPACT DROP DOWN W/FIAP HINGES AND K PUSH TECH 88 COMPACT BRACKETS 88 COMPACT ADAPTERS FOR ALUMINIUM FRAME DOOR 88 K12 SYSTEM LIFT UP WITH STANDARD HINGES 88 K12 SYSTEM BRACKETS 88 K12 SYSTEM LIFT UP W/STANDARD HINGES AND K PUSH TECH 88 K12 SYSTEM LIFT UP W/STANDARD HINGES AND K PUSH TECH 88 K12 SYSTEM DROP DOWN WITH STANDARD HINGES 88 K LOCK 99 DEDALO 10 LEVELLER Ø14 10 REKORD 12 10 ATACAMA 10 KIMANA ADAPTERS 11.5 LIBRA H6 AND LBRA CH LIVING SETTINGS 12 LIBRA H7 APPLICATIONS 12 LIBRA H7 SCREW FIXING LIVING SETTINGS 12 LIBRA H7 SCREW FIXING LIVING SETTINGS 12	8.54 8.58 8.61 8.62 8.63 8.71 8.72 8.76 8.80 9.11 0.20 0.23 0.23 0.24 2.24 2.24	K12 SYSTEM DROP DOWN W/KIMANA HINGES AND MAGNET K LOCK K12 SYSTEM DROP DOWN W/KIAP HINGES AND MAGNET K LOCK K12 SYSTEM DROP DOWN W/STANDARD HINGES AND K PUSH TECH K12 SYSTEM DROP DOWN W/KIMANA HINGES AND K PUSH TECH K12 SYSTEM DROP DOWN W/FLAP HINGES AND K PUSH TECH K12 SYSTEM ADAPTERS FOR ALLUMINIUM FRAME DOOR LINK ATACAMA J	8.91 8.95 8.101 8.105 8.108 8.112 9.14 9.14 10.38 10.43	9 10
RABY LIFT UP WITH STANDARD HINGES KRABY LIFT UP WSTANDARD HINGES AND K PUSH TECH KRABY DROP DOWN WITH STANDARD HINGES KRABY DROP DOWN WITH STANDARD HINGES KRABY DROP DOWN W/KIMANA HINGES AND MAGNET K LOCK KRABY DROP DOWN W/STANDARD HINGES AND K PUSH TECH KRABY DROP DOWN W/STANDARD HINGES AND K PUSH TECH KRABY DROP DOWN W/FLAP HINGES AND K PUSH TECH KRABY BRACKETS KRABY BRACKETS KRABY ADAPTERS FOR ALUMINIUM FRAME DOOR COMPACT LIFT UP WITH STANDARD HINGES COMPACT LIFT UP WSTANDARD HINGES AND K PUSH TECH LEVIELLERS NTEGRATO WITH ZINC ALLOY FOOT NTEGRATO WITH ENGINEERING PLASTIC FOOT NTEGRATO Z HINGES KIMANA THANGERS LIBRA HANGING SYSTEM LIVING SETTINGS LIBRA H1 LIBRA H2 LIBRA H3	8.18.98.128.168.208.238.358.399.19.110.110.710.1610.18	COMPACT DROP DOWN W/STANDARD HINGES 88 COMPACT DROP DOWN W/SIMANA HINGES AND MAGNET K LOCK 88 COMPACT DROP DOWN W/SIMANA HINGES AND MAGNET K LOCK 88 COMPACT DROP DOWN W/SIMANA HINGES AND K PUSH TECH 88 COMPACT DROP DOWN W/SIMANA HINGES AND K PUSH TECH 88 COMPACT DROP DOWN W/SIMANA HINGES AND K PUSH TECH 88 COMPACT BRACKETS 88 COMPACT ADAPTERS FOR ALUMINIUM FRAME DOOR 88 K12 SYSTEM LIFT UP WITH STANDARD HINGES 88 K12 SYSTEM BRACKETS 88 K12 SYSTEM BRACKETS 88 K12 SYSTEM DROP DOWN WITH STANDARD HINGES 88 K LOCK 99 DEDALO 10 LEVELLER Ø14 10 REKORD 12 10 ATACAMA 10 KIMANA ADAPTERS 11.5 LIBRA H6 AND LBRA CH LIVING SETTINGS 12 LIBRA H7 APPLICATIONS 12 LIBRA H7 SCREW FIXING LIVING SETTINGS 12	8.54 8.58 8.61 8.62 8.68 8.71 8.72 8.76 8.80 9.11 0.20 0.23 0.23 0.24 0.34	K12 SYSTEM DROP DOWN W/KIMANA HINGES AND MAGNET K LOCK K12 SYSTEM DROP DOWN W/KIAP HINGES AND MAGNET K LOCK K12 SYSTEM DROP DOWN W/KIADADH HINGES AND K PUSH TECH K12 SYSTEM DROP DOWN W/KIMANA HINGES AND K PUSH TECH K12 SYSTEM DROP DOWN W/FIAP HINGES AND K PUSH TECH K12 SYSTEM ADAPTERS FOR ALUMINIUM FRAME DOOR LINK ATACAMA J ATACAMA J ATACAMA J ATACAMA J WITH HEIGHT ADAPTER KIMANA SPACERS LIBRA H7 DOWEL FIXING WITHOUT "PEG JOINT" LIBRA H7 AND LIBRA CH LIVING SETTINGS LIBRA H7 AND LIBRA CH LIVING SETTINGS LIBRA WALL PLATES LIBRA WALL PLATES LIBRA WALL PLATES	8.918.958.1018.1058.1089.149.1410.389.1411.7	9 10
RABY LIFT UP WITH STANDARD HINGES (RABY LIFT UP WSTANDARD HINGES AND K PUSH TECH (RABY DROP DOWN WITH STANDARD HINGES (RABY DROP DOWN WITH STANDARD HINGES (RABY DROP DOWN W/KIMANA HINGES AND MAGNET K LOCK (RABY DROP DOWN W/STANDARD HINGES AND K PUSH TECH (RABY DROP DOWN W/STANDARD HINGES AND K PUSH TECH (RABY DROP DOWN W/FLAP HINGES AND K PUSH TECH (RABY BRACKETS (RABY BRACKETS (RABY ADAPTERS FOR ALUMINIUM FRAME DOOR COMPACT LIFT UP WITH STANDARD HINGES COMPACT LIFT UP WSTANDARD HINGES AND K PUSH TECH PUSH GATCHES AND MAGNETIC GATCH (PUSH TECH LEVELLERS NTEGRATO WITH ZINC ALLOY FOOT NTEGRATO WITH ENGINEERING PLASTIC FOOT NTEGRATO SPACERS NTEGRATO Z HINGES (IMANA	8.18.98.128.168.208.238.358.399.1 IES9.1 II.1.112.112.112.112.312.812.11	COMPACT DROP DOWN W/STANDARD HINGES 88 COMPACT DROP DOWN W/SIMANA HINGES AND MAGNET KLOCK 88 COMPACT DROP DOWN W/SIMANA HINGES AND MAGNET KLOCK 88 COMPACT DROP DOWN W/SIMANA HINGES AND K PUSH TECH 88 COMPACT DROP DOWN W/SIMANA HINGES AND K PUSH TECH 88 COMPACT DROP DOWN W/SIMANA HINGES AND K PUSH TECH 88 COMPACT BRACKETS 88 COMPACT ADAPTERS FOR ALUMINIUM FRAME DOOR 88 K12 SYSTEM LIFT UP WITH STANDARD HINGES 88 K12 SYSTEM BRACKETS 88 K12 SYSTEM BRACKETS 88 K12 SYSTEM LIFT UP WITH STANDARD HINGES 88 K12 SYSTEM DROP DOWN WITH STANDARD HINGES 88 K LOCK 99 DEDALO 10 LEVELLER Ø14 10 REKORD 12 10 ATACAMA 10 KIMANA ADAPTERS 11.5 LIBRA H6 AND LBRA CH LIVING SETTINGS 12 LIBRA H7 APPLICATIONS 12 LIBRA H7 SCREW FIXING LIVING SETTINGS 51 LIBRA H7 SCREW FIXING LIVING SETTINGS 51 LIBRA H7 DOWEL FIXING W/ALUMINIUM BAR LIVING SETTINGS 12 LIBRA H7 DOWEL FIXING W/ALUMINIUM BAR LIVING SETTINGS 12 LIBRA H7 DOWEL FIXING W/ALUMINIUM BAR LIVING SETTINGS 12 LIBRA H7 DOWEL FIXING W/ALUMINIUM BAR LIVING SETTINGS 12 LIBRA H7 DOWEL FIXING W/ALUMINIUM BAR LIVING SETTINGS 112	8.54 8.58 8.61 8.64 8.68 8.71 8.72 8.76 8.80 0.20 0.23 0.28 0.34	K12 SYSTEM DROP DOWN W/KIMANA HINGES AND MAGNET K LOCK K12 SYSTEM DROP DOWN W/KIAP HINGES AND MAGNET K LOCK K12 SYSTEM DROP DOWN W/KIADAD HINGES AND K PUSH TECH K12 SYSTEM DROP DOWN W/KIMANA HINGES AND K PUSH TECH K12 SYSTEM DROP DOWN W/KIMANA HINGES AND K PUSH TECH K12 SYSTEM DROP DOWN W/FIAP HINGES AND K PUSH TECH K12 SYSTEM ADAPTERS FOR ALUMINIUM FRAME DOOR LINK K PUSH TECH AND K LOCK DOOR PLATES ATACAMA J ATACAMA J ATACAMA J ATACAMA J WITH HEIGHT ADAPTER KIMANA SPACERS LIBRA H7 DOWEL FIXING WITHOUT "PEG JOINT" LIBRA H7 AND LIBRA CH LIVING SETTINGS LIBRA H7 AND LIBRA CH APPLICATIONS LIBRA WALL PLATES LIBRA BS APPLICATIONS	8.918.958.988.1018.1058.1089.149.149.1411.712.4312.4512.4612.4612.5012.52	9 10
RABY LIFT UP WITH STANDARD HINGES GRABY LIFT UP W/STANDARD HINGES AND K PUSH TECH GRABY LIFT UP W/STANDARD HINGES AND K PUSH TECH GRABY DROP DOWN WITH STANDARD HINGES GRABY DROP DOWN W/STANDARD HINGES AND MAGNET K LOCK GRABY DROP DOWN W/STANDARD HINGES AND K PUSH TECH GRABY DROP DOWN W/STANDARD HINGES AND K PUSH TECH GRABY DROP DOWN W/STANDARD HINGES AND K PUSH TECH GRABY BRACKETS GRABY ADAPTERS FOR ALUMINIUM FRAME DOOR GOMPACT LIFT UP WITH STANDARD HINGES COMPACT LIFT UP W/STANDARD HINGES AND K PUSH TECH PUSH GATCHES AND MAGNETIC CATCH K PUSH TECH LEVELLERS NTEGRATO WITH ZINC ALLOY FOOT NTEGRATO WITH ENGINEERING PLASTIC FOOT NTEGRATO SPACERS NTEGRATO Z HINGES GIMANA THANGERS LIBRA HANGING SYSTEM LIVING SETTINGS LIBRA H1 LIBRA H2 LIBRA H3 LIBRA H4 LIBRA H6 LIBRA HAMBING CH APPLICATIONS	8.18.208.238.338.358.398.479.110.110.110.110.112.112.212.312.312.112.14	COMPACT DROP DOWN W/STANDARD HINGES 88 COMPACT DROP DOWN W/SIMANA HINGES AND MAGNET K LOCK 88 COMPACT DROP DOWN W/SIAP HINGES AND MAGNET K LOCK 88 COMPACT DROP DOWN W/SIAP HINGES AND K PUSH TECH 88 COMPACT DROP DOWN W/SIAP HINGES AND K PUSH TECH 88 COMPACT DROP DOWN W/FIAP HINGES AND K PUSH TECH 88 COMPACT BRACKETS 88 COMPACT BRACKETS 88 COMPACT ADAPTERS FOR ALUMINIUM FRAME DOOR 88 K12 SYSTEM LIFT UP WITH STANDARD HINGES 88 K12 SYSTEM LIFT UP WITH STANDARD HINGES 88 K12 SYSTEM DROP DOWN WITH STANDARD HINGES 88 K12 SYSTEM DROP DOWN WITH STANDARD HINGES 88 K 12 SYSTEM DROP DOWN WITH STANDARD HINGES 88 K 12 SYSTEM DROP DOWN WITH STANDARD HINGES 88 K 12 SYSTEM DROP DOWN WITH STANDARD HINGES 88 K 12 SYSTEM DROP DOWN WITH STANDARD HINGES 88 K 12 SYSTEM DROP DOWN WITH STANDARD HINGES 88 K 12 SYSTEM DROP DOWN WITH STANDARD HINGES 88 K 12 SYSTEM DROP DOWN WITH STANDARD HINGES 88 K 12 SYSTEM DROP DOWN WITH STANDARD HINGES 88 K 12 SYSTEM DROP DOWN WITH STANDARD HINGES 88 K 12 SYSTEM DROP DOWN WITH STANDARD HINGES 88 K 12 SYSTEM DROP DOWN WITH STANDARD HINGES 88 K 12 SYSTEM DROP DOWN WITH STANDARD HINGES 88 K 12 SYSTEM DROP DOWN WITH STANDARD HINGES 88 K 12 SYSTEM DROP DOWN WITH STANDARD HINGES 88 K 12 SYSTEM DROP DOWN WITH STANDARD HINGES 88 K 12 SYSTEM DROP DOWN WITH STANDARD HINGES 88 K 12 SYSTEM DROP DOWN WITH STANDARD HINGES 88 K 12 SYSTEM DROP DOWN WITH STANDARD HINGES 88 K 12 SYSTEM DROP DOWN WITH STANDARD HINGES 88 K 12 SYSTEM DROP DOWN WITH STANDARD HINGES 88 K 12 SYSTEM DROP DOWN WITH STANDARD HINGES 88 K 12 SYSTEM DROP DOWN WITH STANDARD HINGES 88 K 12 SYSTEM DROP DOWN WITH STANDARD HINGES 88 K 12 SYSTEM DROP DOWN WITH STANDARD HINGES 88 K 12 SYSTEM DROP DOWN WITH STANDARD HINGES 88 K 12 SYSTEM DROP DOWN WITH STANDARD HINGES 88 K 12 SYSTEM DROP DOWN WITH STANDARD HINGES 88 K 12 SYSTEM LIFT BROP DOWN WITH STANDARD HINGES 88 K 12 SYSTEM LIFT BROP DOWN WITH STANDARD HINGES 88 K 12 SYSTEM LIFT BROP DOWN WITH STANDARD HINGES 88 K 12 SYSTEM LIFT BROP DOWN WITH STANDARD HINGES 88 K 12 SYSTEM LIFT BROP BROP BROP BROP BR	8.54 8.58 8.61 8.61 8.62 8.72 8.76 8.80 9.11 0.20 0.23 0.23 0.24 0.34	K12 SYSTEM DROP DOWN W/KIMANA HINGES AND MAGNET K LOCK K12 SYSTEM DROP DOWN W/KIAP HINGES AND MAGNET K LOCK K12 SYSTEM DROP DOWN W/KIADAH HINGES AND K PUSH TECH K12 SYSTEM DROP DOWN W/KIMANA HINGES AND K PUSH TECH K12 SYSTEM DROP DOWN W/KIMANA HINGES AND K PUSH TECH K12 SYSTEM DROP DOWN W/FIAP HINGES AND K PUSH TECH K12 SYSTEM ADAPTERS FOR ALUMINIUM FRAME DOOR LINK K PUSH TECH AND K LOCK DOOR PLATES ATACAMA J ATACAMA J ATACAMA J ATACAMA J WITH HEIGHT ADAPTER KIMANA SPACERS LIBRA H7 DOWEL FIXING WITHOUT "PEG JOINT" LIBRA H7 AND LIBRA CH APPLICATIONS LIBRA WALL PLATES LIBRA WALL PLATES LIBRA BS APPLICATIONS LIBRA BS	8.918.958.988.1018.1058.1089.149.1410.389.1411.7	9 10
RABY LIFT UP WITH STANDARD HINGES KRABY LIFT UP W/STANDARD HINGES AND K PUSH TECH KRABY DROP DOWN WITH STANDARD HINGES KRABY DROP DOWN WITH STANDARD HINGES KRABY DROP DOWN W/SIANDARD HINGES AND MAGNET K LOCK KRABY DROP DOWN W/STANDARD HINGES AND K PUSH TECH KRABY DROP DOWN W/STANDARD HINGES AND K PUSH TECH KRABY DROP DOWN W/SIANDARD HINGES AND K PUSH TECH KRABY BRACKETS KRABY ADAPTERS FOR ALUMINIUM FRAME DOOR COMPACT LIFT UP WITH STANDARD HINGES COMPACT LIFT UP WITH STANDARD HINGES COMPACT LIFT UP W/STANDARD HINGES AND K PUSH TECH PUSH CATCHES AND MACNIETIC CATCH K PUSH TECH LEVELLERS NTEGRATO WITH ZINC ALLOY FOOT NTEGRATO SPACERS NTEGRATO SPACERS NTEGRATO Z HINGES LIBRA HANGING SYSTEM LIVING SETTINGS LIBRA H1 - H2 - H3 - H4 LIVING SETTINGS LIBRA H2 LIBRA H4 LIBRA H6 AND LIBRA CH APPLICATIONS LIBRA H6 AND LIBRA CH APPLICATIONS LIBRA H6 LIVING SETTINGS	8.18.208.208.238.268.208.238.358.399.110.110.710.1610.1811.1	COMPACT DROP DOWN W/STANDARD HINGES 88 COMPACT DROP DOWN W/SIMANA HINGES AND MAGNET K LOCK 88 COMPACT DROP DOWN W/SIMANA HINGES AND MAGNET K LOCK 88 COMPACT DROP DOWN W/SIMANA HINGES AND K PUSH TECH 88 COMPACT DROP DOWN W/SIMANA HINGES AND K PUSH TECH 88 COMPACT DROP DOWN W/FLAP HINGES AND K PUSH TECH 88 COMPACT BRACKETS 88 COMPACT ADAPTERS FOR ALUMINIUM FRAME DOOR 88 K12 SYSTEM LIFT UP WITH STANDARD HINGES 88 K12 SYSTEM LIFT UP WITH STANDARD HINGES 88 K12 SYSTEM LIFT UP WITH STANDARD HINGES 88 K12 SYSTEM DROP DOWN WITH STANDARD HINGES 88 K12 SYSTEM DROP DOWN WITH STANDARD HINGES 88 K LOCK 99 DEDALO 10 LEVELLER Ø14 10 REKORD 12 10 ATACAMA 10 KIMANA ADAPTERS 11.5 LIBRA H6 AND LBRA CH LIVING SETTINGS 12 LIBRA H7 APPLICATIONS 12 LIBRA H7 SCREW FIXING LIVING SETTINGS 12 LIBRA H7 SCREW FIXING 12 LIBRA H7 DOWEL FIXING W/ALUMINIUM BAR LIVING SETTINGS 12 LIBRA H7 DOWEL FIXING W/ALUMINIUM BAR 12 SPACERS FOR LIBRA H7 ALU BAR H. 80,5 12	8.54 8.58 8.61 8.61 8.62 8.71 8.72 8.76 8.80 9.11 0.20 0.23 0.24 0.34 .5	K12 SYSTEM DROP DOWN W/KIMANA HINGES AND MAGNET K LOCK K12 SYSTEM DROP DOWN W/KIAP HINGES AND MAGNET K LOCK K12 SYSTEM DROP DOWN W/KIADAD HINGES AND K PUSH TECH K12 SYSTEM DROP DOWN W/KIMANA HINGES AND K PUSH TECH K12 SYSTEM DROP DOWN W/FIAP HINGES AND K PUSH TECH K12 SYSTEM DROP DOWN W/FIAP HINGES AND K PUSH TECH K12 SYSTEM ADAPTERS FOR ALUMINIUM FRAME DOOR LINK K PUSH TECH AND K LOCK DOOR PLATES ATACAMA J ATACAMA J ATACAMA J WITH HEIGHT ADAPTER KIMANA SPACERS KIMANA SPACERS LIBRA H7 DOWEL FIXING WITHOUT "PEG JOINT" LIBRA H7 AND LIBRA CH LIVING SETTINGS LIBRA H7 AND LIBRA CH APPLICATIONS LIBRA WALL PLATES LIBRA BS APPLICATIONS LIBRA BS APPLICATIONS LIBRA BS LEVELLER	8.918.958.988.1018.1058.1089.149.1410.389.1411.7	9 10
RABY LIFT UP WITH STANDARD HINGES KRABY LIFT UP W/STANDARD HINGES AND K PUSH TECH KRABY DROP DOWN WITH STANDARD HINGES KRABY DROP DOWN WITH STANDARD HINGES KRABY DROP DOWN W/SIANDARD HINGES AND MAGNET K LOCK KRABY DROP DOWN W/STANDARD HINGES AND K PUSH TECH KRABY DROP DOWN W/STANDARD HINGES AND K PUSH TECH KRABY DROP DOWN W/SIANDARD HINGES AND K PUSH TECH KRABY BRACKETS KRABY ADAPTERS FOR ALUMINIUM FRAME DOOR COMPACT LIFT UP WITH STANDARD HINGES COMPACT LIFT UP WITH STANDARD HINGES COMPACT LIFT UP W/STANDARD HINGES AND K PUSH TECH PUSH CATCHES AND MACNIETIC CATCH K PUSH TECH LEVELLERS NTEGRATO WITH ZINC ALLOY FOOT NTEGRATO SPACERS NTEGRATO SPACERS NTEGRATO Z HINGES LIBRA HANGING SYSTEM LIVING SETTINGS LIBRA H1 - H2 - H3 - H4 LIVING SETTINGS LIBRA H2 LIBRA H4 LIBRA H6 AND LIBRA CH APPLICATIONS LIBRA H6 AND LIBRA CH APPLICATIONS LIBRA H6 LIVING SETTINGS	8.18.208.208.238.268.208.238.358.399.110.110.710.1610.1811.1	COMPACT DROP DOWN W/STANDARD HINGES 88 COMPACT DROP DOWN W/SIMANA HINGES AND MAGNET K LOCK 88 COMPACT DROP DOWN W/SIAP HINGES AND MAGNET K LOCK 88 COMPACT DROP DOWN W/SIAP HINGES AND K PUSH TECH 88 COMPACT DROP DOWN W/SIAP HINGES AND K PUSH TECH 88 COMPACT DROP DOWN W/FIAP HINGES AND K PUSH TECH 88 COMPACT BRACKETS 88 COMPACT BRACKETS 88 COMPACT ADAPTERS FOR ALUMINIUM FRAME DOOR 88 K12 SYSTEM LIFT UP WITH STANDARD HINGES 88 K12 SYSTEM LIFT UP WITH STANDARD HINGES 88 K12 SYSTEM DROP DOWN WITH STANDARD HINGES 88 K12 SYSTEM DROP DOWN WITH STANDARD HINGES 88 K 12 SYSTEM DROP DOWN WITH STANDARD HINGES 88 K 12 SYSTEM DROP DOWN WITH STANDARD HINGES 88 K 12 SYSTEM DROP DOWN WITH STANDARD HINGES 88 K 12 SYSTEM DROP DOWN WITH STANDARD HINGES 88 K 12 SYSTEM DROP DOWN WITH STANDARD HINGES 88 K 12 SYSTEM DROP DOWN WITH STANDARD HINGES 88 K 12 SYSTEM DROP DOWN WITH STANDARD HINGES 88 K 12 SYSTEM DROP DOWN WITH STANDARD HINGES 88 K 12 SYSTEM DROP DOWN WITH STANDARD HINGES 88 K 12 SYSTEM DROP DOWN WITH STANDARD HINGES 88 K 12 SYSTEM DROP DOWN WITH STANDARD HINGES 88 K 12 SYSTEM DROP DOWN WITH STANDARD HINGES 88 K 12 SYSTEM DROP DOWN WITH STANDARD HINGES 88 K 12 SYSTEM DROP DOWN WITH STANDARD HINGES 88 K 12 SYSTEM DROP DOWN WITH STANDARD HINGES 88 K 12 SYSTEM DROP DOWN WITH STANDARD HINGES 88 K 12 SYSTEM DROP DOWN WITH STANDARD HINGES 88 K 12 SYSTEM DROP DOWN WITH STANDARD HINGES 88 K 12 SYSTEM DROP DOWN WITH STANDARD HINGES 88 K 12 SYSTEM DROP DOWN WITH STANDARD HINGES 88 K 12 SYSTEM DROP DOWN WITH STANDARD HINGES 88 K 12 SYSTEM DROP DOWN WITH STANDARD HINGES 88 K 12 SYSTEM DROP DOWN WITH STANDARD HINGES 88 K 12 SYSTEM DROP DOWN WITH STANDARD HINGES 88 K 12 SYSTEM DROP DOWN WITH STANDARD HINGES 88 K 12 SYSTEM DROP DOWN WITH STANDARD HINGES 88 K 12 SYSTEM DROP DOWN WITH STANDARD HINGES 88 K 12 SYSTEM LIFT BROP DOWN WITH STANDARD HINGES 88 K 12 SYSTEM LIFT BROP DOWN WITH STANDARD HINGES 88 K 12 SYSTEM LIFT BROP DOWN WITH STANDARD HINGES 88 K 12 SYSTEM LIFT BROP DOWN WITH STANDARD HINGES 88 K 12 SYSTEM LIFT BROP BROP BROP BROP BR	8.54 8.58 8.61 8.61 8.62 8.71 8.72 8.76 8.80 9.11 0.20 0.23 0.24 0.34 .5	K12 SYSTEM DROP DOWN W/KIMANA HINGES AND MAGNET K LOCK K12 SYSTEM DROP DOWN W/KIAP HINGES AND MAGNET K LOCK K12 SYSTEM DROP DOWN W/KIADAD HINGES AND K PUSH TECH K12 SYSTEM DROP DOWN W/KIMANA HINGES AND K PUSH TECH K12 SYSTEM DROP DOWN W/FIAP HINGES AND K PUSH TECH K12 SYSTEM DROP DOWN W/FIAP HINGES AND K PUSH TECH K12 SYSTEM ADAPTERS FOR ALUMINIUM FRAME DOOR LINK K PUSH TECH AND K LOCK DOOR PLATES ATACAMA J ATACAMA J ATACAMA J WITH HEIGHT ADAPTER KIMANA SPACERS KIMANA SPACERS LIBRA H7 DOWEL FIXING WITHOUT "PEG JOINT" LIBRA H7 AND LIBRA CH LIVING SETTINGS LIBRA H7 AND LIBRA CH APPLICATIONS LIBRA WALL PLATES LIBRA BS APPLICATIONS LIBRA BS APPLICATIONS LIBRA BS LEVELLER	8.918.958.988.1018.1058.1089.149.1410.389.1411.7	9 10
RABY LIFT UP WITH STANDARD HINGES KRABY LIFT UP WSTANDARD HINGES AND K PUSH TECH KRABY DROP DOWN WITH STANDARD HINGES KRABY DROP DOWN WITH STANDARD HINGES KRABY DROP DOWN W/KIMANA HINGES AND MAGNET K LOCK KRABY DROP DOWN W/STANDARD HINGES AND K PUSH TECH KRABY DROP DOWN W/KIMANA HINGES AND K PUSH TECH KRABY DROP DOWN W/FLAP HINGES AND K PUSH TECH KRABY BRACKETS KRABY ADAPTERS FOR ALUMINIUM FRAME DOOR COMPACT LIFT UP WITH STANDARD HINGES COMPACT LIFT UP WSTANDARD HINGES AND K PUSH TECH LEVELLERS NTEGRATO WITH ZINC ALLOY FOOT NTEGRATO WITH ENGINEERING PLASTIC FOOT NTEGRATO SPACERS NTEGRATO Z HINGES KIMANA THANGERS LIBRA HA HANGING SYSTEM LIVING SETTINGS LIBRA H1 LIBRA H2 LIBRA H6	8.18.208.208.238.268.208.238.358.399.110.110.710.1610.1811.1	COMPACT DROP DOWN W/STANDARD HINGES 88 COMPACT DROP DOWN W/SIMANA HINGES AND MAGNET K LOCK 88 COMPACT DROP DOWN W/SIMANA HINGES AND MAGNET K LOCK 88 COMPACT DROP DOWN W/SIMANA HINGES AND K PUSH TECH 88 COMPACT DROP DOWN W/SIMANA HINGES AND K PUSH TECH 88 COMPACT DROP DOWN W/FLAP HINGES AND K PUSH TECH 88 COMPACT BRACKETS 88 COMPACT ADAPTERS FOR ALUMINIUM FRAME DOOR 88 K12 SYSTEM LIFT UP WITH STANDARD HINGES 88 K12 SYSTEM LIFT UP WITH STANDARD HINGES 88 K12 SYSTEM LIFT UP WITH STANDARD HINGES 88 K12 SYSTEM DROP DOWN WITH STANDARD HINGES 88 K12 SYSTEM DROP DOWN WITH STANDARD HINGES 88 K LOCK 99 DEDALO 10 LEVELLER Ø14 10 REKORD 12 10 ATACAMA 10 KIMANA ADAPTERS 11.5 LIBRA H6 AND LBRA CH LIVING SETTINGS 12 LIBRA H7 APPLICATIONS 12 LIBRA H7 SCREW FIXING LIVING SETTINGS 12 LIBRA H7 SCREW FIXING 12 LIBRA H7 DOWEL FIXING W/ALUMINIUM BAR LIVING SETTINGS 12 LIBRA H7 DOWEL FIXING W/ALUMINIUM BAR 12 SPACERS FOR LIBRA H7 ALU BAR H. 80,5 12	8.54 8.58 8.61 8.61 8.62 8.71 8.72 8.76 8.80 9.11 0.20 0.23 0.24 0.34 .5	K12 SYSTEM DROP DOWN W/KIMANA HINGES AND MAGNET K LOCK K12 SYSTEM DROP DOWN W/KIAP HINGES AND MAGNET K LOCK K12 SYSTEM DROP DOWN W/KIADAD HINGES AND K PUSH TECH K12 SYSTEM DROP DOWN W/KIMANA HINGES AND K PUSH TECH K12 SYSTEM DROP DOWN W/FIAP HINGES AND K PUSH TECH K12 SYSTEM DROP DOWN W/FIAP HINGES AND K PUSH TECH K12 SYSTEM ADAPTERS FOR ALUMINIUM FRAME DOOR LINK K PUSH TECH AND K LOCK DOOR PLATES ATACAMA J ATACAMA J ATACAMA J WITH HEIGHT ADAPTER KIMANA SPACERS KIMANA SPACERS LIBRA H7 DOWEL FIXING WITHOUT "PEG JOINT" LIBRA H7 AND LIBRA CH LIVING SETTINGS LIBRA H7 AND LIBRA CH APPLICATIONS LIBRA WALL PLATES LIBRA BS APPLICATIONS LIBRA BS APPLICATIONS LIBRA BS LEVELLER	8.918.958.988.1018.1058.1089.149.1410.389.1411.7	9 10
RABY LIFT UP WITH STANDARD HINGES KRABY LIFT UP WSTANDARD HINGES AND K PUSH TECH KRABY DROP DOWN WITH STANDARD HINGES KRABY DROP DOWN WITH STANDARD HINGES KRABY DROP DOWN W/KIMANA HINGES AND MAGNET K LOCK KRABY DROP DOWN W/STANDARD HINGES AND K PUSH TECH KRABY DROP DOWN W/KIMANA HINGES AND K PUSH TECH KRABY DROP DOWN W/KIMANA HINGES AND K PUSH TECH KRABY BRACKETS KRABY BRACKETS KRABY ADAPTERS FOR ALUMINIUM FRAME DOOR COMPACT LIFT UP WITH STANDARD HINGES COMPACT LIFT UP WITH STANDARD HINGES COMPACT LIFT UP WITH STANDARD HINGES K PUSH TECH LEVELLERS NTEGRATO WITH ZINC ALLOY FOOT NTEGRATO WITH ENGINEERING PLASTIC FOOT NTEGRATO Z HINGES KIMANA THANGERS LIBRA HA HANGING SYSTEM LIVING SETTINGS LIBRA H1 - H2 - H3 - H4 LIVING SETTINGS LIBRA H4 LIBRA H6 LIBRA H7 LIBRA H6 LIBRA H6 LIBRA H7 LIBRA H6 LIBRA H7 LIBRA H6 LIBRA H7 LIBRA H6 LIBRA H7 LIBRA H6 LIBRA H6 LIBRA H7 LIBRA H8 LIBRA H6 LIBRA H8 LIBRA H6 LIBRA H8 LIBRA H6 LIBRA H8 LIBRA H6 LIBRA H6 LIBRA H7 LIBRA H6 LIBRA H7 LIBRA H8 LIBRA H6 LIBRA H8 LIBRA H6 LIBRA H7 LIBRA H8 LIBRA H6 LIBRA H8 LIBRA H6 LIBRA H8 LIBRA H6 LIBRA H6 LIBRA H7 LIBRA H8 LIBRA H6 LIBRA H8 LIBRA H6 LIBRA H6 LIBRA H7 LIBRA H8 LIBRA H6 LIBRA H8 LIBRA H6 LIBRA H6 LIBRA H7 LIBRA H8 LIBRA H6 LIBRA H6 LIBRA H7 LIBRA H8 LIBRA	8.18.198.208.238.268.238.359.1 IES9.110.110.710.1610.1812.112.112.112.112.112.1412.1412.17	COMPACT DROP DOWN W/STANDARD HINGES 88 COMPACT DROP DOWN W/SIMANA HINGES AND MAGNET K LOCK 88 COMPACT DROP DOWN W/SIMANA HINGES AND MAGNET K LOCK 88 COMPACT DROP DOWN W/SIMANA HINGES AND K PUSH TECH 88 COMPACT DROP DOWN W/SIMANA HINGES AND K PUSH TECH 88 COMPACT DROP DOWN W/SIMANA HINGES AND K PUSH TECH 88 COMPACT DROP DOWN W/SIMANA HINGES AND K PUSH TECH 88 COMPACT BRACKETS 88 COMPACT ADAPTERS FOR ALUMINIUM FRAME DOOR 88 K12 SYSTEM LIFT UP WITH STANDARD HINGES 88 K12 SYSTEM BRACKETS 88 K12 SYSTEM BRACKETS 88 K12 SYSTEM DROP DOWN WITH STANDARD HINGES 88 K LOCK 99 DEDALO 10 LEVELLER Ø14 10 REKORD 12 10 ATACAMA 10 KIMANA ADAPTERS 11.5 LIBRA H6 AND LBRA CH LIVING SETTINGS 12 LIBRA H7 APPLICATIONS 12 LIBRA H7 SCREW FIXING LIVING SETTINGS 12 LIBRA H7 SCREW FIXING LIVING SETTINGS 12 LIBRA H7 DOWEL FIXING W/ALUMINIUM BAR LIVING SETTINGS 12 LIBRA H7 DOWEL FIXING W/ALUMINIUM BAR 12 SPACERS FOR LIBRA H7 ALU BAR H. 80,5 12 LIBRA H7 SCREW FIXING W/"PEG JOINT" FOR ALUMINIUM BAR 12	8.54 8.58 8.61 8.68 8.71 8.72 8.76 8.80 0.20 0.23 0.28 0.34 5 2.20 2.21 2.24 2.24 2.27 2.30 2.41	K12 SYSTEM DROP DOWN W/KIMANA HINGES AND MAGNET K LOCK K12 SYSTEM DROP DOWN W/KIAP HINGES AND MAGNET K LOCK K12 SYSTEM DROP DOWN W/KIADAD HINGES AND K PUSH TECH K12 SYSTEM DROP DOWN W/KIMANA HINGES AND K PUSH TECH K12 SYSTEM DROP DOWN W/KIMANA HINGES AND K PUSH TECH K12 SYSTEM DROP DOWN W/FIAP HINGES AND K PUSH TECH K12 SYSTEM ADAPTERS FOR ALLUMINIUM FRAME DOOR LINK K PUSH TECH AND K LOCK DOOR PLATES ATACAMA J ATACAMA J ATACAMA J ATACAMA J WITH HEIGHT ADAPTER KIMANA SPACERS LIBRA H7 DOWEL FIXING WITHOUT "PEG JOINT" LIBRA H7 AND LIBRA CH LIVING SETTINGS LIBRA H7 AND LIBRA CH APPLICATIONS LIBRA WALL PLATES LIBRA BS APPLICATIONS LIBRA BS LEVELLER LIBRA BS LEVELLER LIKU	8.918.958.988.1018.1058.1089.149.149.1411.712.4312.4512.4612.4612.4812.5012.5212.6512.69	9 10
RABY LIFT UP WITH STANDARD HINGES KRABY LIFT UP WSTANDARD HINGES AND K PUSH TECH KRABY DROP DOWN WITH STANDARD HINGES KRABY DROP DOWN WITH STANDARD HINGES KRABY DROP DOWN W/KIMANA HINGES AND MAGNET K LOCK KRABY DROP DOWN W/STANDARD HINGES AND K PUSH TECH KRABY DROP DOWN W/KIMANA HINGES AND K PUSH TECH KRABY DROP DOWN W/KIMANA HINGES AND K PUSH TECH KRABY BRACKETS KRABY BRACKETS KRABY ADAPTERS FOR ALUMINIUM FRAME DOOR COMPACT LIFT UP WITH STANDARD HINGES COMPACT LIFT UP WITH STANDARD HINGES COMPACT LIFT UP WITH STANDARD HINGES K PUSH TECH LEVELLERS NTEGRATO WITH ZINC ALLOY FOOT NTEGRATO WITH ENGINEERING PLASTIC FOOT NTEGRATO Z HINGES KIMANA THANGERS LIBRA HA HANGING SYSTEM LIVING SETTINGS LIBRA H1 - H2 - H3 - H4 LIVING SETTINGS LIBRA H4 LIBRA H6 LIBRA H7 LIBRA H6 LIBRA H6 LIBRA H7 LIBRA H6 LIBRA H7 LIBRA H6 LIBRA H7 LIBRA H6 LIBRA H7 LIBRA H6 LIBRA H6 LIBRA H7 LIBRA H8 LIBRA H6 LIBRA H8 LIBRA H6 LIBRA H8 LIBRA H6 LIBRA H8 LIBRA H6 LIBRA H6 LIBRA H7 LIBRA H6 LIBRA H7 LIBRA H8 LIBRA H6 LIBRA H8 LIBRA H6 LIBRA H7 LIBRA H8 LIBRA H6 LIBRA H8 LIBRA H6 LIBRA H8 LIBRA H6 LIBRA H6 LIBRA H7 LIBRA H8 LIBRA H6 LIBRA H8 LIBRA H6 LIBRA H6 LIBRA H7 LIBRA H8 LIBRA H6 LIBRA H8 LIBRA H6 LIBRA H6 LIBRA H7 LIBRA H8 LIBRA H6 LIBRA H6 LIBRA H7 LIBRA H8 LIBRA	8.18.198.208.238.268.238.359.1 IES9.110.110.710.1610.1812.112.112.112.112.112.1412.1412.17	COMPACT DROP DOWN W/STANDARD HINGES 88 COMPACT DROP DOWN W/SIMANA HINGES AND MAGNET K LOCK 88 COMPACT DROP DOWN W/SIMANA HINGES AND MAGNET K LOCK 88 COMPACT DROP DOWN W/SIMANA HINGES AND K PUSH TECH 88 COMPACT DROP DOWN W/SIMANA HINGES AND K PUSH TECH 88 COMPACT DROP DOWN W/FLAP HINGES AND K PUSH TECH 88 COMPACT BRACKETS 88 COMPACT ADAPTERS FOR ALUMINIUM FRAME DOOR 88 K12 SYSTEM LIFT UP WITH STANDARD HINGES 88 K12 SYSTEM LIFT UP WITH STANDARD HINGES 88 K12 SYSTEM LIFT UP WITH STANDARD HINGES 88 K12 SYSTEM DROP DOWN WITH STANDARD HINGES 88 K12 SYSTEM DROP DOWN WITH STANDARD HINGES 88 K LOCK 99 DEDALO 10 LEVELLER Ø14 10 REKORD 12 10 ATACAMA 10 KIMANA ADAPTERS 11.5 LIBRA H6 AND LBRA CH LIVING SETTINGS 12 LIBRA H7 APPLICATIONS 12 LIBRA H7 SCREW FIXING LIVING SETTINGS 12 LIBRA H7 SCREW FIXING 12 LIBRA H7 DOWEL FIXING W/ALUMINIUM BAR LIVING SETTINGS 12 LIBRA H7 DOWEL FIXING W/ALUMINIUM BAR 12 SPACERS FOR LIBRA H7 ALU BAR H. 80,5 12	8.54 8.58 8.61 8.68 8.71 8.72 8.76 8.80 0.20 0.23 0.28 0.34 5 2.20 2.21 2.24 2.24 2.27 2.30 2.41	K12 SYSTEM DROP DOWN W/KIMANA HINGES AND MAGNET K LOCK K12 SYSTEM DROP DOWN W/KIAP HINGES AND MAGNET K LOCK K12 SYSTEM DROP DOWN W/KIADAD HINGES AND K PUSH TECH K12 SYSTEM DROP DOWN W/KIMANA HINGES AND K PUSH TECH K12 SYSTEM DROP DOWN W/KIMANA HINGES AND K PUSH TECH K12 SYSTEM DROP DOWN W/FIAP HINGES AND K PUSH TECH K12 SYSTEM ADAPTERS FOR ALLUMINIUM FRAME DOOR LINK K PUSH TECH AND K LOCK DOOR PLATES ATACAMA J ATACAMA J ATACAMA J ATACAMA J WITH HEIGHT ADAPTER KIMANA SPACERS LIBRA H7 DOWEL FIXING WITHOUT "PEG JOINT" LIBRA H7 AND LIBRA CH LIVING SETTINGS LIBRA H7 AND LIBRA CH APPLICATIONS LIBRA WALL PLATES LIBRA BS APPLICATIONS LIBRA BS LEVELLER LIBRA BS LEVELLER LIKU	8.918.958.988.1018.1058.1089.149.149.1411.712.4312.4512.4612.4612.4812.5012.5212.6512.69	9 10

K12 SYSTEM LIFT UP WITH STANDARD SPRUNG HINGES



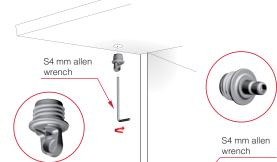




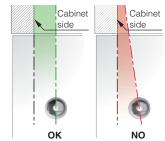




- For details refer to "K12 SYSTEM BRACKETS".







VERY IMPORTANT



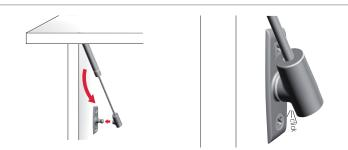


SCREW FIXING BRACKETS INSTALLATION

- For details refer to "K12 SYSTEM BRACKETS".





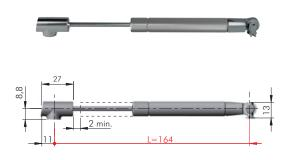







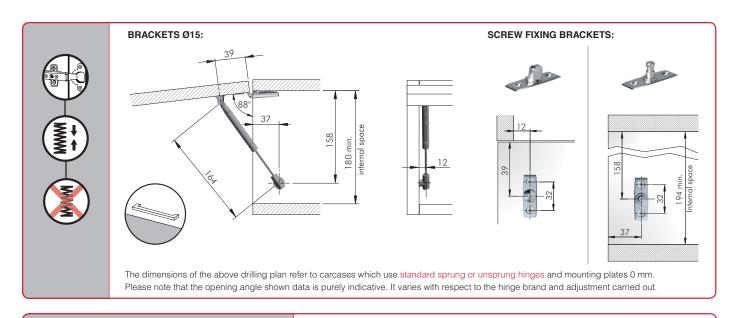


K12 SYSTEM 164 mm - LIFT UP - Automatic version





These are experimental results to be checked by the customer. Our Technical Department is at your disposal to test further cases out of this chart.




K10CA


Please note that in case of use of unsprung or negative hinges, magnet K Lock is required. For details refer to section "PUSH CATCHES & MAGNETIC CATCHES".



www.italianaferramenta.com BACK TO CONTENTS

K12 SYSTEM 244 mm - LIFT UP - Automatic version

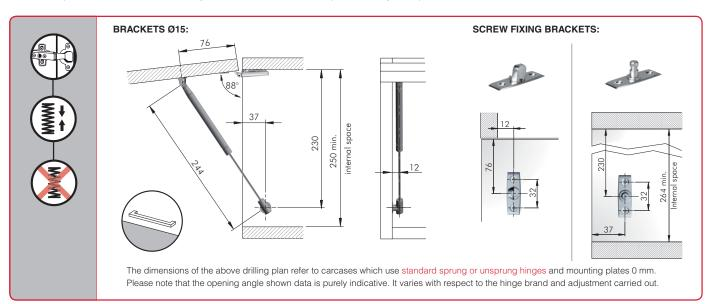




Rev. 01

																D	oor v	veigh	ıt (K	g)														
h	1	1,5	2	2,5	3	3,5	4	4,5	5	5,5	6	6,5	7	7,5	8	8,5	9	9,5	10	10,5	11	11,5	12	12,5	13	13,5	14	14,5	15	15,5	16	16,5	17	17,5 18
300	1 x 50N	1 x	80N	2 x	50N		·	2	/108 x	ı			2 x 1	NOC	2	x 120	N	2)	x 140	N	2	x 160	N			2 x 1	30N			3	x 140ľ	1	3	x 160N
350	1 x 50N	1 x 80N	2 x	50N			2 x 80	NC			2 x 10	NOI	2 :	< 120ľ	1	2 x 1	40N	2)	x 160	N				2 x 1	180N					3 x 1	40N		3	x 160N
400	1 x 50N	1 x 80N	2 x :	50N		2 x 8	0N		2 x 1	00N	2 x	1201	1	2 x 1	40N	2 x 1	60N				2 x 1	180N						3:	(140	N			3	x 160N
450	1 x 50N	:	2 x 50ľ	1		2 x 8	0N		2 x 10	00N	2 x	1201	1	2 x 1	40N	2 x 1	60N		2	x 180	N		3	x 160	N		3 x 1	180N		4	x 160ľ	4	4	x 180N
500	1 x 50N	2 x	50N	2	108 x ⁹	И	2 x	1001	И	2	x 120N		2 x 1	40N	2 x 1	60N	2	x 180ľ	Ν		3	x 160	N			3 :	< 180	IN		4	x 160ľ	1	4	x 180N

These are experimental results to be checked by the customer. Our Technical Department is at your disposal to test further cases out of this chart.





Please note that in case of use of unsprung or negative hinges, magnet K Lock is required. For details refer to section "PUSH CATCHES & MAGNETIC CATCHES".









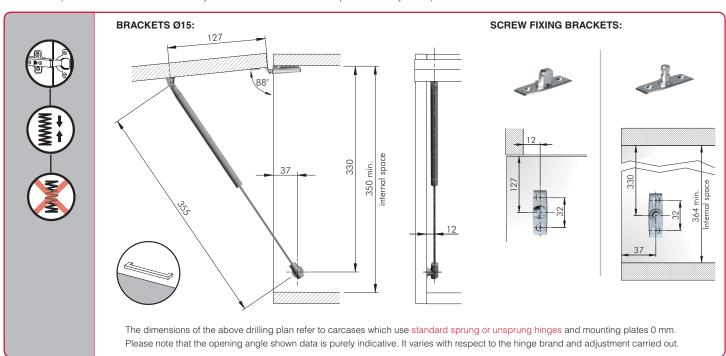


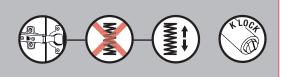
K12 SYSTEM 355 mm - LIFT UP - Automatic version



Rev. 01 Door weight (Kg) 8,5 9 9,5 10 10,5 11 11,5 12 12,5 13 13,5 14 14,5 15 15,5 400 1 x 60N 1 x 90N 2 x 60N 2 x 90N 2 x 110N 2 x 130N 3 x 110N 3 x 130N 2 x 130N 450 1 x 60N 1 x 90N 2 x 60N 2 x 90N 2 x 110N 3 x 110N 3 x 130N 4 x 110N 2 x 90N 500 1 x 60N 1 x 90N 2 x 60N 2 x 110N 2 x 130N 3 x 110N 3 x 130N 4 x 110N 2 x 60N 2 x 90N 2 x 110N 2 x 130N 4 x 110N 4 x 130N 1 x 90N 3 x 110N 3 x 130N 550 1 x 60N 2 x 110N 4 x 130N 2 x 60N 2 x 90N 2 x 130N 3 x 110N 3 x 130N 4 x 110N 600 1 x 90N

These are experimental results to be checked by the customer. Our Technical Department is at your disposal to test further cases out of this chart.

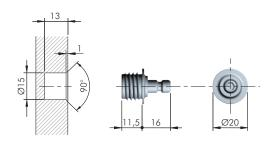




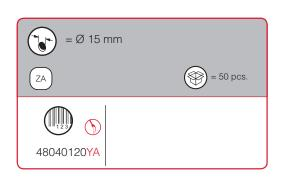
Please note that in case of use of unsprung or negative hinges, magnet K Lock is required. For details refer to section "PUSH CATCHES & MAGNETIC CATCHES".

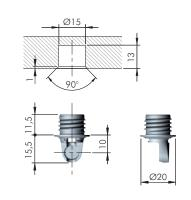


K12 SYSTEM BRACKETS

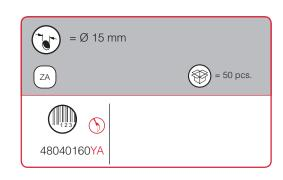


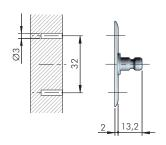


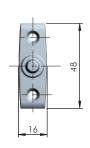




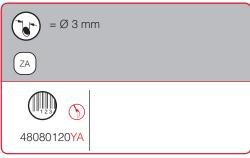


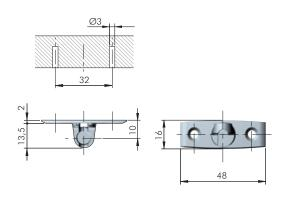













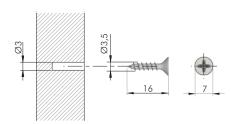




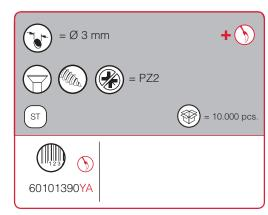
% 8.80



K12 SYSTEM FIXING ACCESSORY







8.81 🎁

K Push Tech the short with magnet

OPTION 2: Invisible

OPTION 1: Visible

K12 SYSTEM LIFT UP WITH STANDARD UNSPRUNG OR NEGATIVE HINGES AUTOMATIC OPENING DOOR WITH K PUSH TECH THE SHORT WITH MAGNET

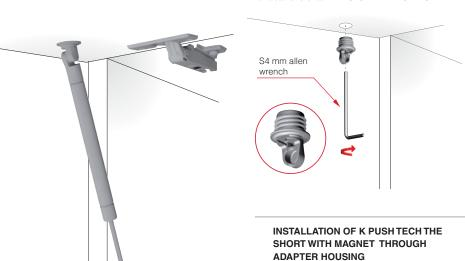


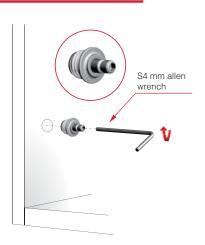




INSTALLATION

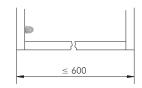
- For details refer to "K12 SYSTEM BRACKETS".



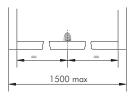


ADAPTER HOUSING

OPTION 1: VISIBLE



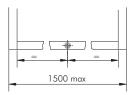
1 piece for door width ≤ 600 mm to be placed on same side as the K12 System.



INSTALLATION OF K PUSH TECH THE SHORT WITH MAGNET TO BE **EMBEDDED INSIDE THE PANEL OPTION 2: INVISIBLE**



1 piece for door width ≤ 600 mm to be placed on same side as the K12 System.

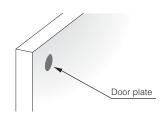


- Our technical department is at your disposal to test wider doors.

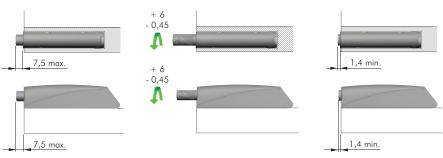
K PUSH TECH THE SHORT WITH MAGNET VISIBLE OR INVISIBLE VERSION AND K PUSH TECH PLATE FOR THE DOOR

- For details refer to section "PUSH CATCHES & MAGNETIC CATCHES".





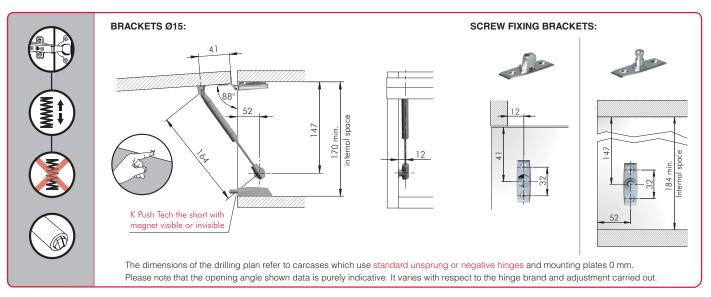
K PUSHTECH ADJUSTMENTS







K12 SYSTEM 164 mm - LIFT UP - Automatic version



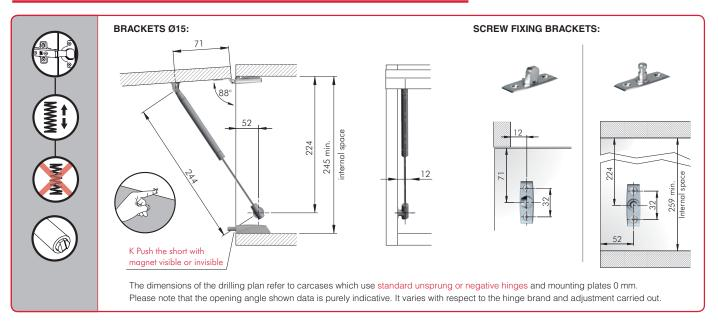
For pistons quantity and strength to be chosen according to door size, refer to the chart for "K12 SYSTEM 164 mm - LIFT UP - Automatic version".



Please note that utilization with standard sprung hinges and K Push Tech with buffer is also possible. In such case, after the door is initially released by K Push Tech, a manual opening approx. 7cm is required (in order to win the spring resistance). Consequently, the door will automatically open to the fullest. For details refer to section "PUSH CATCHES & MAGNETIC CATCHES".



K12 SYSTEM 244 mm - LIFT UP - Automatic version



For pistons quantity and strength to be chosen according to door size, refer to the chart for "K12 SYSTEM 244 mm - LIFT UP - Automatic version".

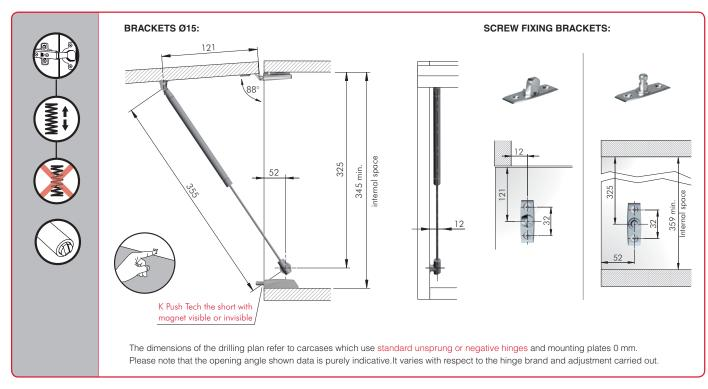


Please note that utilization with standard sprung hinges and K Push Tech with buffer is also possible. In such case, after the door is initially released by K Push Tech, a manual opening approx. 7cm is required (in order to win the spring resistance). Consequently, the door will automatically open to the fullest. For details refer to section "PUSH CATCHES & MAGNETIC CATCHES".

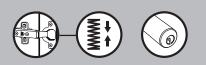
www.italianaferramenta.com BACK TO CONTENTS



K12 SYSTEM 355 mm - LIFT UP - Automatic version



For pistons quantity and strength to be chosen according to door size, refer to the chart for "K12 SYSTEM 355 mm - LIFT UP - Automatic version".



Please note that utilization with standard sprung hinges and K Push Tech with buffer is also possible. In such case, after the door is initially released by K Push Tech, a manual opening approx. 7cm is required (in order to win the spring resistance). Consequently, the door will automatically open to the fullest. For details refer to section "PUSH CATCHES & MAGNETIC CATCHES".



K12 SYSTEM DROP DOWN WITH STANDARD SPRUNG HINGES

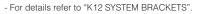


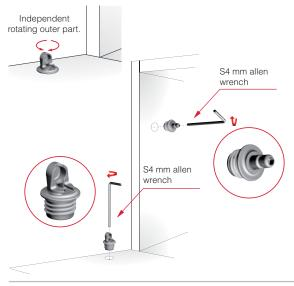




VERY IMPORTANT

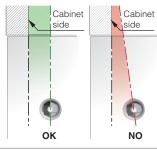
BRACKET Ø15 INSTALLATION











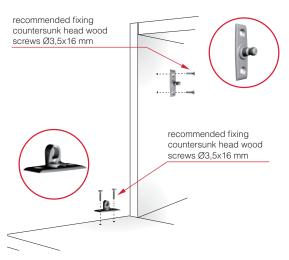






SCREW FIXING BRACKETS INSTALLATION

- For details refer to "K12 SYSTEM BRACKETS".



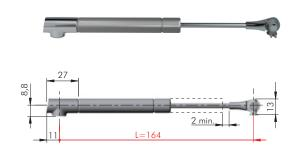


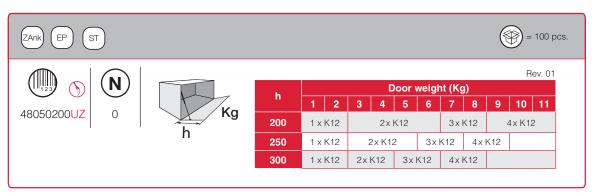




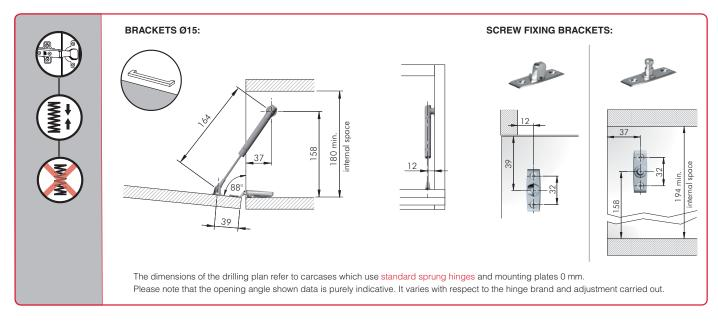


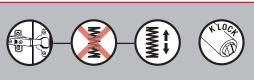
K12 SYSTEM 164 mm - DROP DOWN





These are experimental results to be checked by the customer. For a better function and for safety reasons, we suggest to use at least two stays per piece of furniture. Our technical department is at your disposal to test further cases out of this chart.






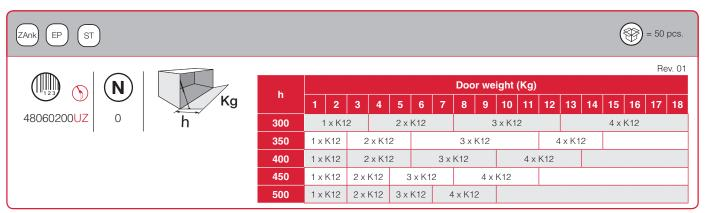
Please note that in case of use of unsprung or negative hinges, magnet K Lock is required. For details refer to section "PUSH CATCHES & MAGNETIC CATCHES".

8.86

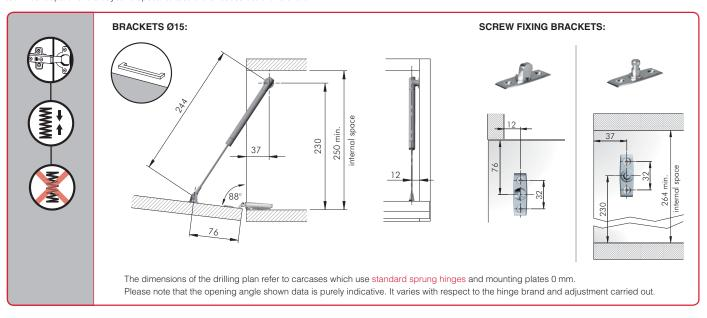


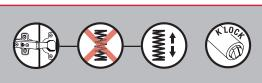
K12 SYSTEM 244 mm - DROP DOWN





These are experimental results to be checked by the customer. For a better function and for safety reasons, we suggest to use at least two stays per piece of furniture. Our technical department is at your disposal to test further cases out of this chart.






Please note that in case of use of unsprung or negative hinges, magnet K Lock is required. For details refer to section "PUSH CATCHES & MAGNETIC CATCHES".

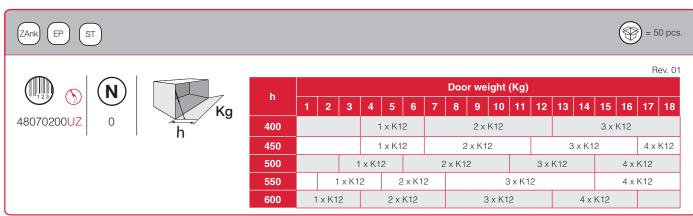
8.87 🍘



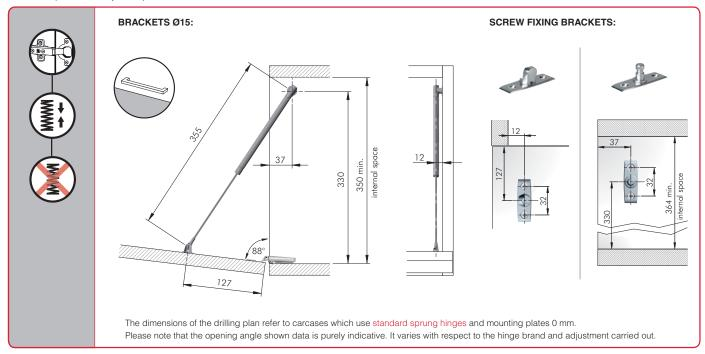


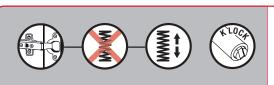
K12 SYSTEM 355 mm - DROP DOWN





These are experimental results to be checked by the customer. For a better function and for safety reasons, we suggest to use at least two stays per piece of furniture. Our technical department is at your disposal to test further cases out of this chart.



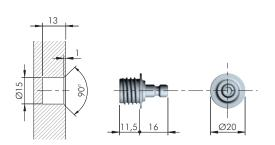


Please note that in case of use of unsprung or negative hinges, magnet K Lock is required. For details refer to section "PUSH CATCHES & MAGNETIC CATCHES".

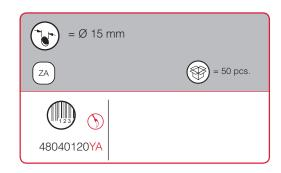


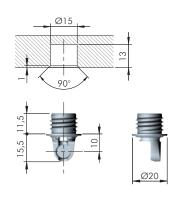


K12 SYSTEM BRACKETS

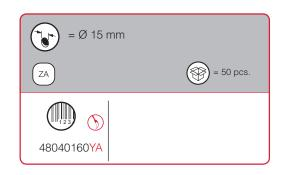


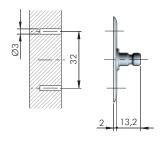


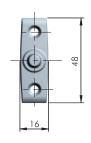







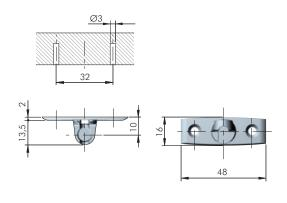




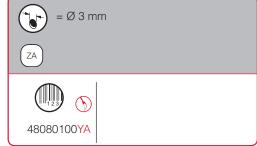




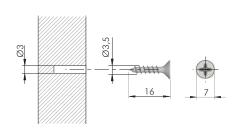




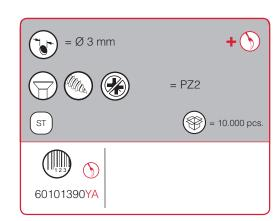




K12 SYSTEM FIXING ACCESSORIES









K12 SYSTEM DROP DOWN WITH KIMANA HINGES AND MAGNET K LOCK







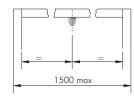


- For details refer to "K12 SYSTEM BRACKETS".



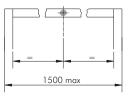
≤ 600

1 piece for door width ≤ 600 mm to be placed on same side as the K12 System.





1 piece for door width ≤ 600 mm to be placed on same side as the K12 System.



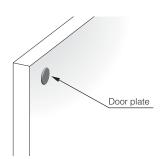
⁻ Our technical department is at your disposal to test wider doors.

MAGNET K LOCK VISIBLE OR INVISIBLE VERSION AND K LOCK PLATE FOR THE DOOR

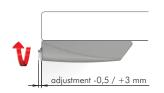
- For details refer to section "PUSH CATCHES & MAGNETIC CATCHES".

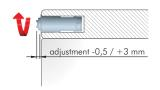






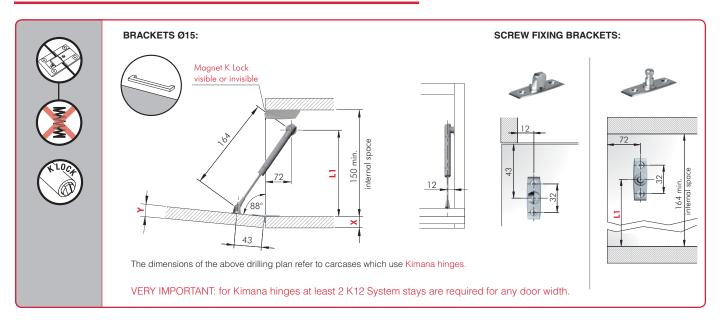
K LOCK ADJUSTMENTS





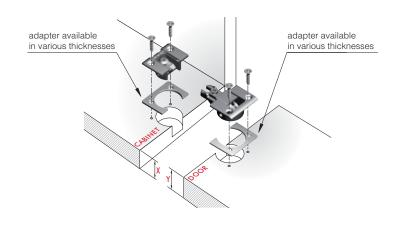


K12 SYSTEM 164 mm - DROP DOWN



For pistons quantity to be specified according to door size, refer to the chart for "K12 System 164 mm - DROP DOWN".

X + 🔷	Y + 🔷	ш
16 + 4	16 + 2	129
16 + 4	19	131
18 + 2	19	129
19	16 + 2	125
19	19	127
20	20	127



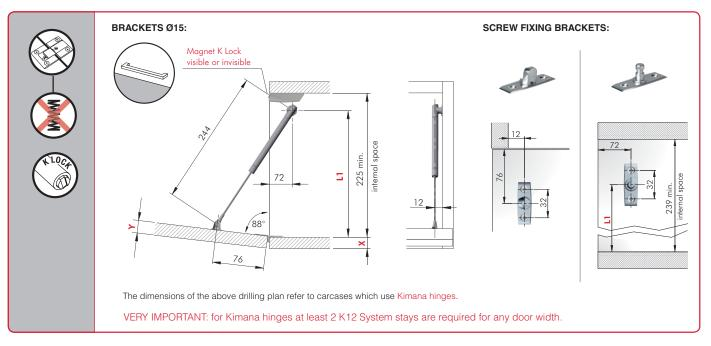


For Kimana and adapter details refer to section "HINGES".

6 8.92

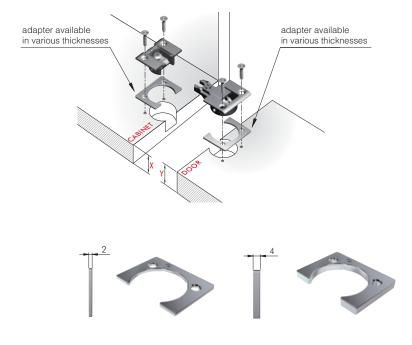


K12 SYSTEM 244 mm - DROP DOWN



For pistons quantity to be specified according to door size, refer to the chart for "K12 System 244 mm - DROP DOWN".

X + 💸	Y + 🔷	Lt
16 + 4	16 + 2	208
16 + 4	19	210
18 + 2	19	208
19	16 + 2	204
19	19	206
20	20	206

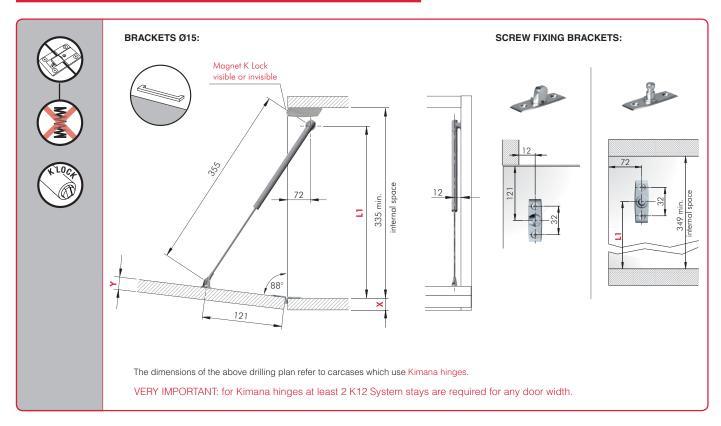


For Kimana and adapter details refer to section "HINGES".

8.93

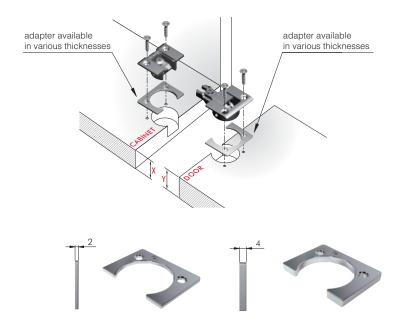
BACK TO CONTENTS

K12 SYSTEM 355 mm - DROP DOWN



For pistons quantity to be specified according to door size, refer to the chart for "K12 System 355 mm - DROP DOWN".

X + 🗬	Y + 🗬	ш
16 + 4	16 + 2	314
16 + 4	19	316
18 + 2	19	314
19	16 + 2	310
19	19	312
20	20	312



For Kimana and adapter details refer to section "HINGES".

6 8.94

K12 SYSTEM DROP DOWN WITH FLAP HINGES AND MAGNET K LOCK

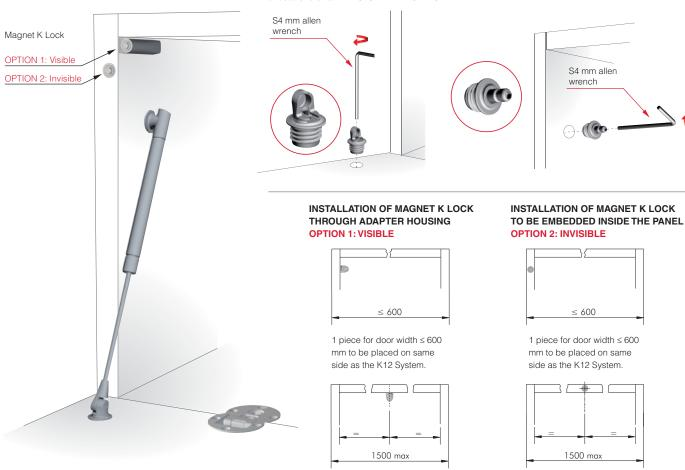






INSTALLATION

- For details refer to "K12 SYSTEM BRACKETS".

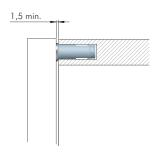


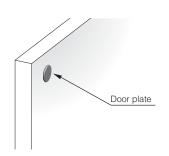
⁻ Our technical department is at your disposal to test wider doors.

MAGNET K LOCK VISIBLE OR INVISIBLE VERSION AND K LOCK PLATE FOR THE DOOR

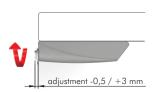
- For details refer to section "PUSH CATCHES & MAGNETIC CATCHES".

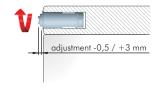




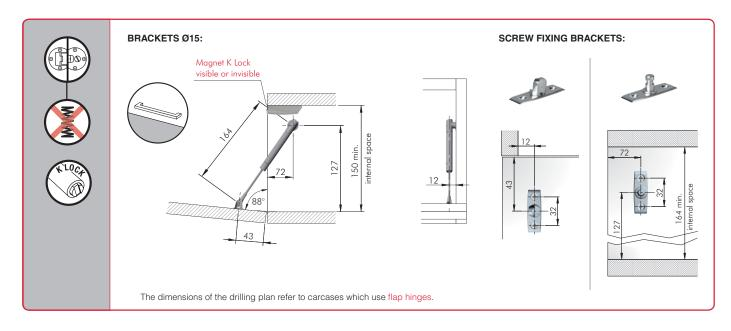


K LOCK ADJUSTMENTS



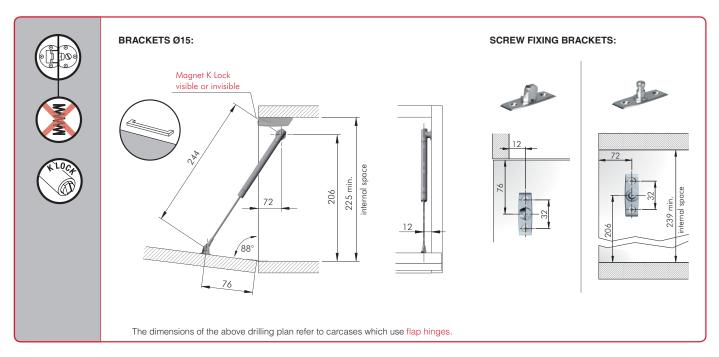


K12 SYSTEM 164 mm - DROP DOWN



For pistons quantity to be specified according to door size, refer to the chart for "K12 SYSTEM 164 mm - DROP DOWN".

K12 SYSTEM 244 mm - DROP DOWN



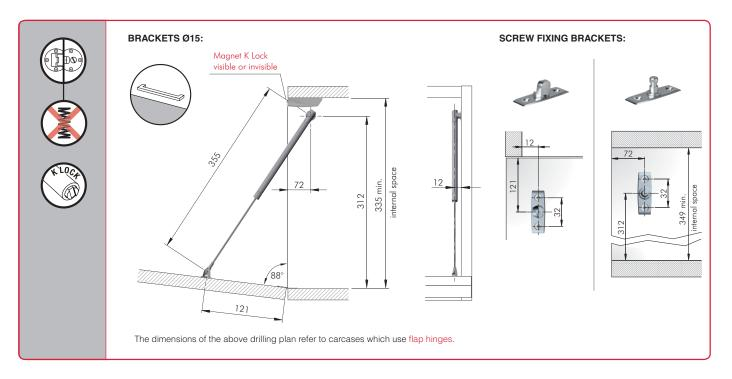
For pistons quantity to be specified according to door size, refer to the chart for "K12 SYSTEM 244 mm - DROP DOWN".

8.96





K12 SYSTEM 355 mm - DROP DOWN



For pistons quantity to be specified according to door size, refer to the chart for "K12 SYSTEM 355 mm - DROP DOWN".

8.97

www.italianaferramenta.com BACK TO CONTENTS



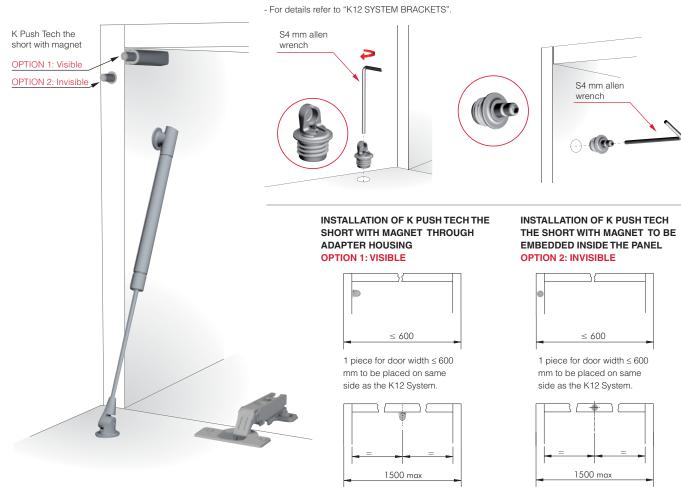
K12 SYSTEM DROP DOWN WITH STANDARD UNSPRUNG OR NEGATIVE HINGES AUTOMATIC OPENING DOOR WITH K PUSH TECH THE SHORT WITH MAGNET







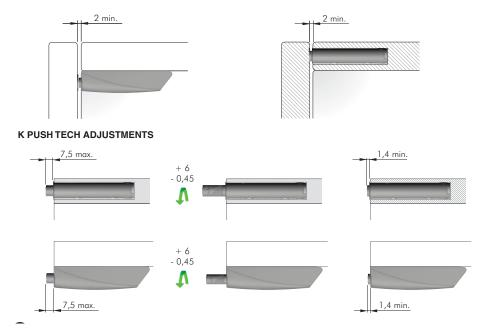


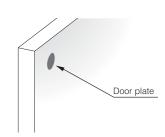


- Our technical department is at your disposal to test wider doors.

K PUSH TECH THE SHORT WITH MAGNET VISIBLE OR INVISIBLE VERSION AND K PUSH TECH PLATE FOR THE DOOR

- For details refer to section "PUSH CATCHES & MAGNETIC CATCHES"

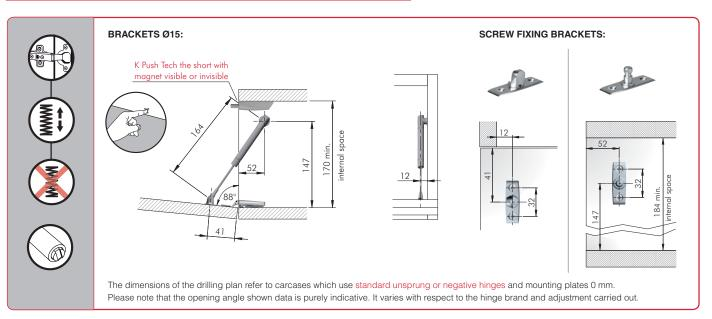




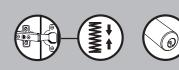




K12 SYSTEM 164 mm - DROP DOWN



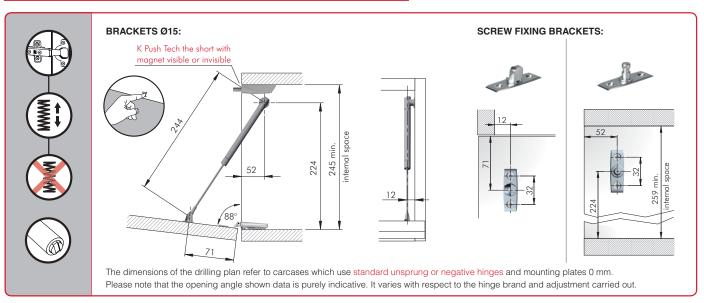
For pistons quantity to be specified according to door size, refer to the chart for "K12 SYSTEM 164 mm - DROP DOWN".



Please note that utilization with standard sprung hinges and K Push Tech with buffer is also possible. In such case, after the door is initially released by K Push Tech, a manual opening approx. 7cm is required (in order to win the spring resistance). Consequently, the door will automatically open to the fullest. For details refer to section "PUSH CATCHES & MAGNETIC CATCHES".



K12 SYSTEM 244 mm - DROP DOWN



For pistons quantity to be specified according to door size, refer to the chart for "K12 SYSTEM 244 mm - DROP DOWN".

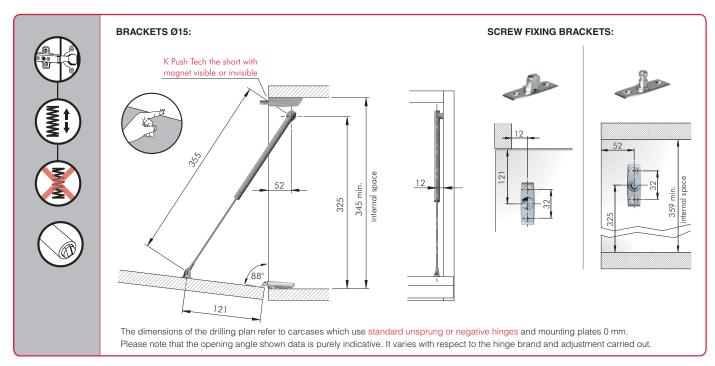


Please note that utilization with standard sprung hinges and K Push Tech with buffer is also possible. In such case, after the door is initially released by K Push Tech, a manual opening approx. 7cm is required (in order to win the spring resistance). Consequently, the door will automatically open to the fullest. For details refer to section "PUSH CATCHES & MAGNETIC CATCHES".

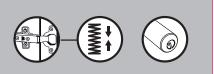
8.99 🎁

BACK TO CONTENTS

K12 SYSTEM 355 mm - DROP DOWN



For pistons quantity to be specified according to door size, refer to the chart for "K12 SYSTEM 355 mm - DROP DOWN".



Please note that utilization with standard sprung hinges and K Push Tech with buffer is also possible. In such case, after the door is initially released by K Push Tech, a manual opening approx. 7cm is required (in order to win the spring resistance). Consequently, the door will automatically open to the fullest. For details refer to section "PUSH CATCHES & MAGNETIC CATCHES".

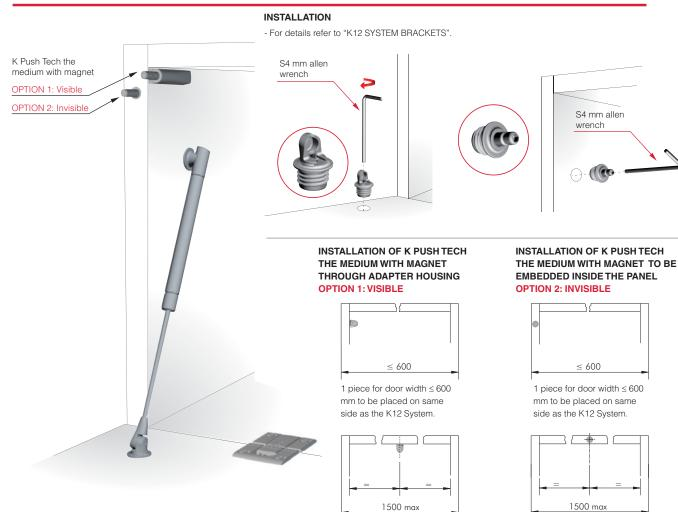


K12 SYSTEM DROP DOWN WITH KIMANA HINGES AUTOMATIC OPENING DOOR WITH K PUSH TECH THE MEDIUM WITH MAGNET





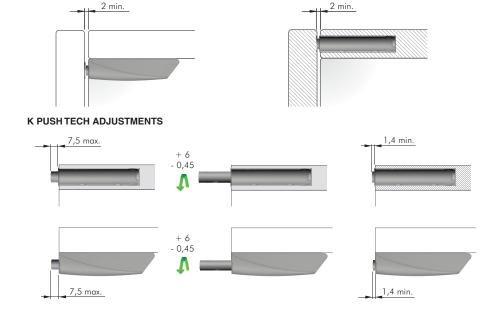


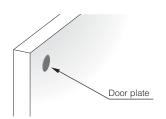


- Our technical department is at your disposal to test wider doors.

K PUSH TECH THE MEDIUM WITH MAGNET VISIBLE OR INVISIBLE VERSION AND K PUSH TECH PLATE FOR THE DOOR

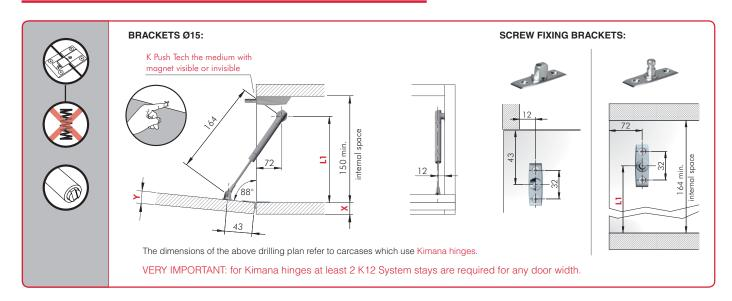
- For details refer to section "PUSH CATCHES & MAGNETIC CATCHES"





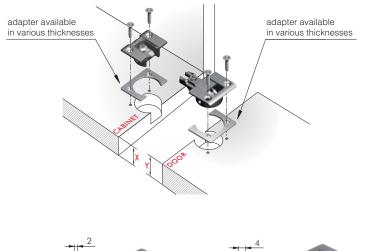


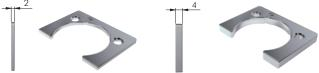
K12 SYSTEM 164 mm - DROP DOWN



For pistons quantity to be specified according to door size, refer to the chart for "K12 System 164 mm - DROP DOWN".

X + 🗬	Y + 💎	L1
16 + 4	16 + 2	129
16 + 4	19	131
18 + 2	19	129
19	16 + 2	125
19	19	127
20	20	127





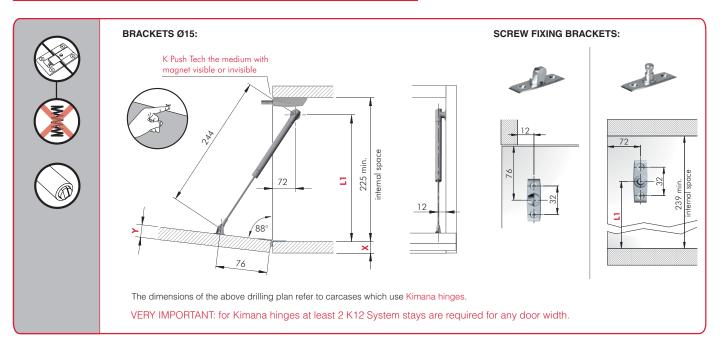
For Kimana and adapter details refer to section "HINGES".





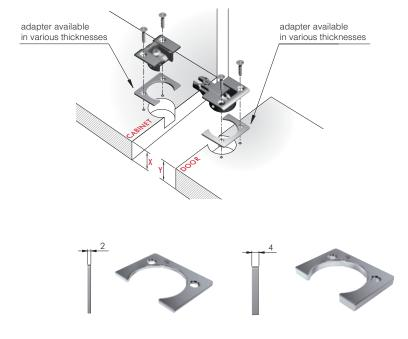


K12 SYSTEM 244 mm - DROP DOWN



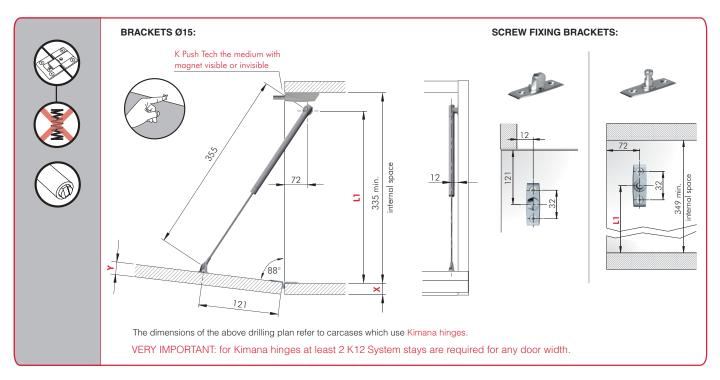
For pistons quantity to be specified according to door size, refer to the chart for "K12 System 244 mm - DROP DOWN".

X + 🗬	Y +	Lt
16 + 4	16 + 2	208
16 + 4	19	210
18 + 2	19	208
19	16 + 2	204
19	19	206
20	20	206



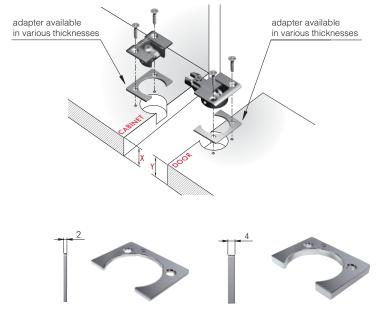
For Kimana and adapter details refer to section "HINGES".

K12 SYSTEM 355 mm - DROP DOWN



For pistons quantity to be specified according to door size, refer to the chart for "K12 System 355 mm - DROP DOWN".

X + 🗬	Y + 🔷	Lt
16 + 4	16 + 2	314
16 + 4	19	316
18 + 2	19	314
19	16 + 2	310
19	19	312
20	20	312



For Kimana and adapter details refer to section "HINGES".

8.104



K12 SYSTEM DROP DOWN WITH FLAP HINGES AUTOMATIC OPENING DOOR WITH K PUSH TECH THE SHORT WITH MAGNET







INSTALLATION

- For details refer to "K12 SYSTEM BRACKETS".

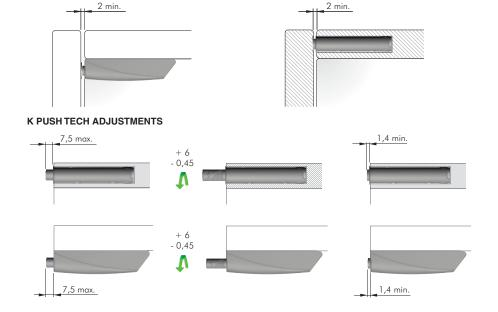


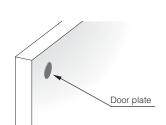
- Our technical department is at your disposal to test wider doors.

K PUSH TECH THE SHORT WITH MAGNET VISIBLE OR INVISIBLE VERSION AND K PUSH TECH PLATE FOR THE DOOR

2 min.

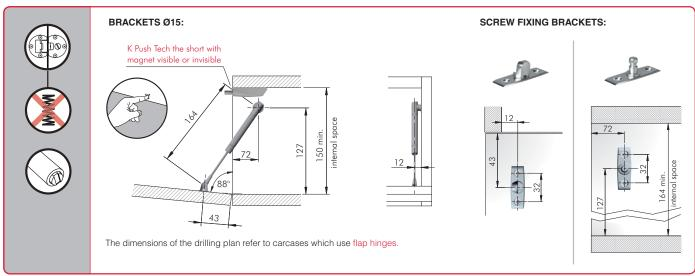
- For details refer to section "PUSH CATCHES & MAGNETIC CATCHES"





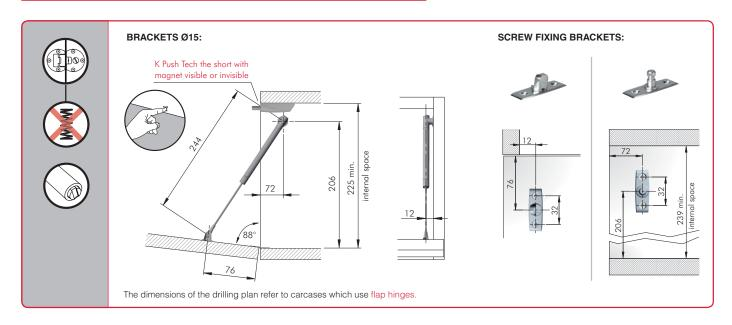


K12 SYSTEM 164 mm - DROP DOWN



For pistons quantity to be specified according to door size, refer to the chart for "K12 SYSTEM 164 mm - DROP DOWN".

K12 SYSTEM 244 mm - DROP DOWN

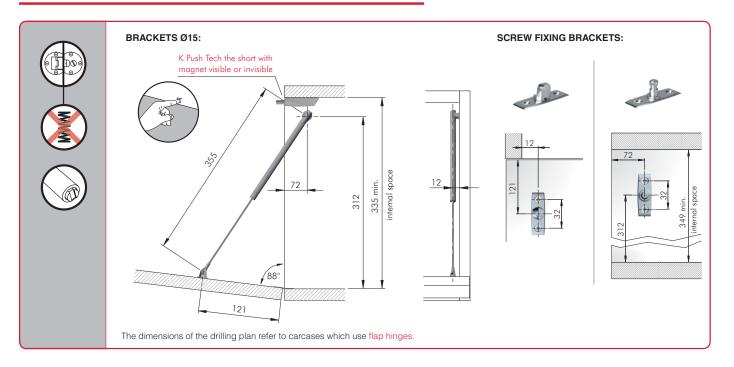


For pistons quantity to be specified according to door size, refer to the chart for "K12 SYSTEM 244 mm - DROP DOWN".

8.106



K12 SYSTEM 355 mm - DROP DOWN



For pistons quantity to be specified according to door size, refer to the chart for "K12 SYSTEM 355 mm - DROP DOWN".

8.107

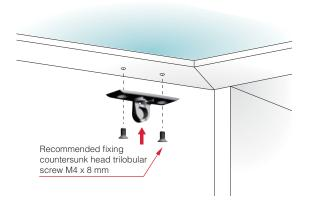
www.italianaferramenta.com BACK TO CONTENTS

8

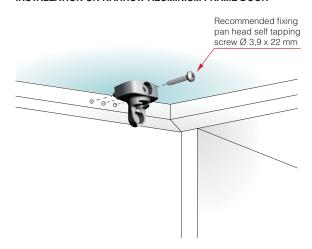
K12 SYSTEM ADAPTERS FOR ALUMINIUM FRAME DOOR



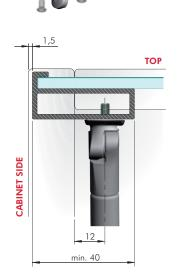
INSTALLATION ON WIDER ALUMINIUM FRAME DOOR

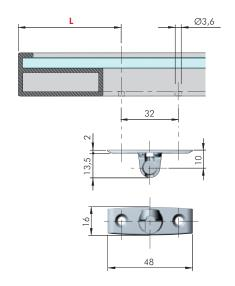


INSTALLATION ON NARROW ALUMINIUM FRAME DOOR



WIDER ALUMINIUM FRAME DOOR (40 mm min.)





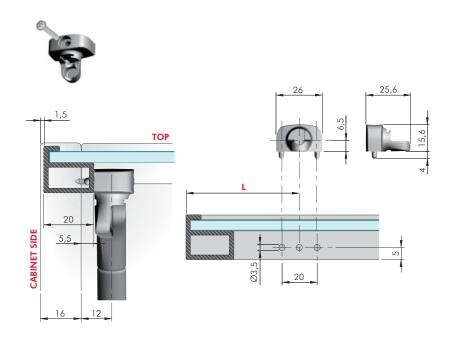




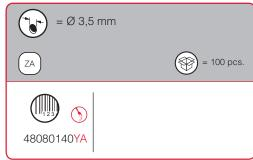




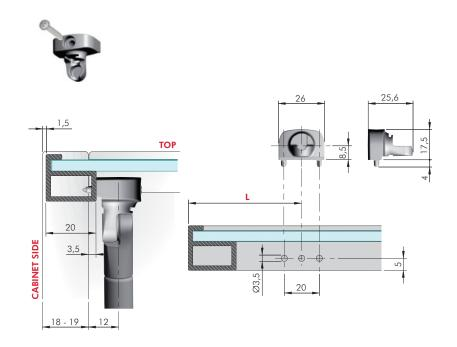
NARROW ALUMINIUM FRAME DOOR (20 mm) WITH SIDE PANEL THICKNESS 16 mm



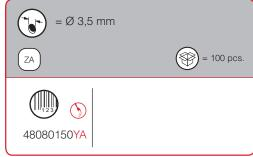




NARROW ALUMINIUM FRAME DOOR (20 mm) WITH SIDE PANEL THICKNESS 18 mm













K12 SYSTEM LIFT UP AUTOMATIC WITH STANDARD SPRUNG HINGES





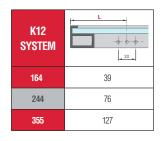
K12 SYSTEM LIFT UP FRICTION WITH STANDARD SPRUNG HINGES





K12 SYSTEM DROP DOWN WITH STANDARD SPRUNG HINGES

- For details refer to related sections









K12 SYSTEM LIFT UP WITH STANDARD UNSPRUNG OR NEGATIVE HINGES AUTOMATIC OPENING DOOR WITH K PUSH THE SHORT WITH MAGNET

- For details refer to related sections

K12 System	
164	41
244	71
355	121







K12 SYSTEM DROP DOWN WITH KIMANA HINGES AND MAGNET K LOCK







K12 SYSTEM DROP DOWN WITH FLAP HINGES AND MAGNET K LOCK

- For details refer to related sections

K12 SYSTEM	
164	43
244	76
355	121







K12 SYSTEM DROP DOWN WITH STANDARD UNSPRUNG OR NEGATIVE HINGES AUTOMATIC OPENING DOOR WITH K PUSH THE SHORT WITH MAGNET

- For details refer to related sections

K12 System	<u>L</u>
164	41
244	71
355	121







K12 SYSTEM DROP DOWN WITH KIMANA HINGES AUTOMATIC OPENING DOOR WITH K PUSH THE LONG WITH MAGNET







K12 SYSTEM DROP DOWN WITH FLAP HINGES AUTOMATIC OPENING DOOR WITH K PUSH THE SHORT WITH MAGNET

- For details refer to related sections

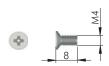
K12 System	
164	43
244	76
355	121



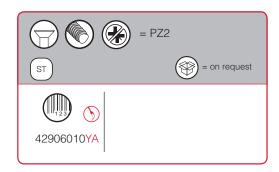


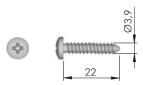


ALUMINIUM ADAPTERS FIXING ACCESSORIES

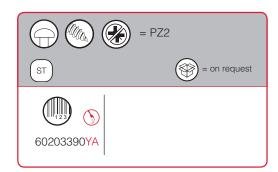


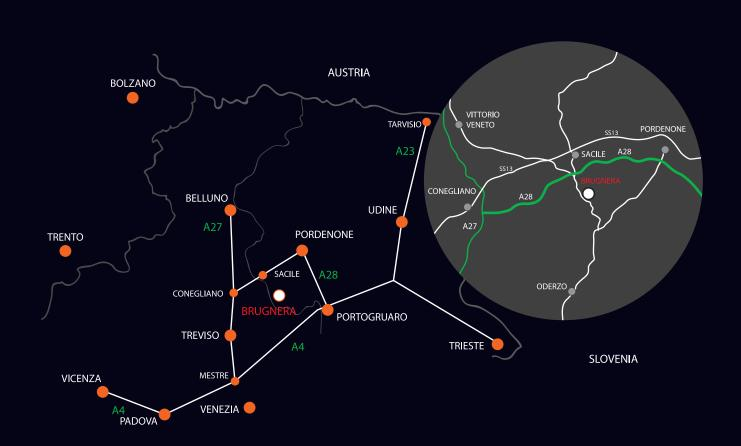














www.italianaferramenta.com